

BOARD OF TRUSTEE MEETING

Riney Student Center

Monday, June 20, 2022

<mark>NO Dinner</mark> – Trustee Meeting Room 312 at 6:00 p.m.

Zoom Meeting ID: 92722945961

The mission of Tratt Community College is maximum student learning, individual and workforce development, high quality instruction and service, and community enrichment.

Pratt Community College

Mission

The mission of Pratt Community College is maximum student learning, individual and workforce development, high quality instruction and service, and community enrichment.

Vision

Pratt Community College will be recognized as a center of excellence for higher education.

Institutional Aims

Student Success

To foster a community of well-prepared learners who can successfully meet the demands of advanced academic study or entry-level employment.

Enrollment Stability

Enrollment stability is fundamental to Pratt Community College remaining a dynamic, student-centered institution.

Financial Viability

To maintain financial responsibility with all resources entrusted to Pratt Community College.

Agenda

| I. | Call to Order |
|-------|---|
| II. | Pledge of Allegiance4 |
| III. | Introduction of Guests4 |
| IV. | Introduction of Awards of Excellence4 |
| V. | Discussion: |
| | A. MIS Report |
| VI. | Communication to the Board16 |
| VII. | Calendar of Events |
| VIII. | Consent Agenda17 |
| | Minutes |
| IX. | Action Items43 |
| | Ratify Waiver Board Policy No. 3 |
| Х. | Oral Reports |
| | Faculty Report |
| XI. | Wrap Up51 |
| | Comments from the Public |
| XII. | Executive Session for Non-Elected Personnel Matters (If Needed) |
| XIII. | Adjourn Meeting |

- I. Call to Order Trustee Mike Koler, Chair
- II. Pledge of Allegiance Trustee Mike Koler, Chair
- III. Introduction of Guests Dr. Calvert
- **IV.** Introduction of Awards of Excellence Dr. Calvert
- V. Discussion:

A. MIS Report – Dr. Calvert



Residence Hall Occupancy Rate

June 2022 MIS

| ACADEMIC YEAR | Res Hall Capacity | # Res Hall Occupants ¹ | Occupancy Rate |
|--------------------|----------------------|--------------------------------------|-------------------|
| Fall 2021 | 340 | 299.0 | 88% |
| Spring 2022 | 340 | 267.0 | 79% |
| 2021-22 AY Average | 340 | 283.0 | 83% |

| prior year stats: | | | |
|--------------------|-----|-------|-----|
| Fall 2020 | 330 | 284.0 | 86% |
| Spring 2021 | 326 | 255.0 | 78% |
| 2020-21 AY Average | 328 | 269.5 | 82% |
| Fall 2019 | 348 | 314.5 | 90% |
| Spring 2020 *** | 342 | 289.5 | 85% |
| 2019-20 AY Average | 345 | 302.0 | 88% |
| Fall 2018 | 348 | 314.0 | 90% |
| Spring 2019 | 344 | 285.0 | 83% |
| 2018-19 AY Average | 346 | 299.5 | 87% |
| Fall 2017 | 348 | 309.5 | 89% |
| Spring 2018 | 346 | 267.0 | 77% |
| 2017-18 AY Average | 347 | 288.3 | 83% |
| Fall 2016 | 354 | 351.0 | 99% |
| Spring 2017 | 354 | 306.0 | 86% |
| 2016-17 AY Average | 354 | 328.5 | 93% |
| Fall 2015 | 356 | 290.0 | 81% |
| Spring 2016 | 356 | 256.0 | 72% |
| 2015-16 AY Average | 356 | 273.0 | 77% |

| [| Benchmarks: | ©≥90% | @ 89%-85% | 8 < 85% | |
|---|-------------|-------|------------------|---------|--|
| | | | | | |

*** Due to the situation with COVID-19, the occupancy rate for Spring 2020 was locked in as of 03/13/2020.

¹Students assigned an 8-week dorm plan are counted as .5 (1/2).

Sources: Kyle Jackson, Coordinator of Institutional Research & Effectiveness Brad Luthe



PCC Transfer Student Outcomes Tracking - Performance of PCC Transfers Out -

PLEASE NOTE: 'Students from PCC' are considered such if they have transferred 9 or more credit hours from PCC. This may include students that earned 9 or more PCC concurrent hours while in high school who have never attended PCC full-time post-HS.

| | - 14647 | JIOPI | INTALE | LVLV - | | | |
|---------------------|--------------------------------|--|---|--|---|--|--|
| Stuc | lents from PCC ¹ | Com | im.College | University Native | | | |
| # | Avg Term GPA ² | # | Avg Term GPA ² | # | Avg Term GPA ² | | |
| 2 | ^ | 250 | 2.97 | 561 | 3.10 | | |
| 14 | 2.90 | 548 | 2.74 | 914 | 2.83 | | |
| 10 | 2.74 | 745 | 2.85 | 2,986 | 3.20 | | |
| 4 | ^ | 375 | 2.91 | 803 | 3.11 | | |
| Univ. of Kansas 0 ^ | | | | 3,826 | 3.20 | | |
| 27 | 2.94 | 1,002 | 3.51 | 1,579 | 2.54 | | |
| | # 2 14 10 4 0 | Avg Term GPA ² 2 ^ 14 2.90 10 2.74 4 ^ 0 ^ | Students from PCC^1 Common Transmission 4^{Vg} Term 4^{Vg} $\#$ GPA^2 $\#$ 2 $^{-}$ 250 14 2.90 548 10 2.74 745 4 $^{-}$ 375 0 $^{-}$ 690 | All Kansas All Kansas Students from PCC ¹ All Kansas Comm.College Transfers # GPA ² # GPA ² 2 $^{-}$ 250 2.97 14 2.90 548 2.74 10 2.74 745 2.85 4 $^{-}$ 375 2.91 0 $^{-}$ 690 2.94 | Students from College Transfers Units from College Transfers Avg Term Avg Term Avg Term 4^{2} | | |

- NEW STUDENTS³ FALL 2020 -

- CONTINUING³ STUDENTS FALL 2020 -

| | | lents from PCC ¹ | Com | l Kansas ım.College ransfers | University Native | | | |
|-----------------|----|--------------------------------|-------|------------------------------------|----------------------|------------------|--|--|
| | | Avg Term | | Avg Term | | Avg Term | | |
| | # | GPA^2 | # | GPA^2 | # | \mathbf{GPA}^2 | | |
| Emporia State | 10 | 3.28 | 454 | 3.26 | 1,568 | 3.21 | | |
| Fort Hays State | 35 | 3.12 | 1,228 | 3.11 | 3,129 | 2.95 | | |
| Kansas State | 47 | 3.49 | 1,558 | 3.30 | 9,201 | 3.17 | | |
| Pittsburg State | 5 | 3.10 | 631 | 3.27 | 2,323 | 3.05 | | |
| Univ. of Kansas | 0 | ^ | 1,345 | 3.25 | 10,709 | 3.34 | | |
| Wichita State | 63 | 3.21 | 2,229 | 3.22 | 4,626 | 2.92 | | |
| | | | | | | | | |

^ = Data representing cells of fewer than 5 students are masked to protect individual privacy.

¹Any student with 9 or more hours transferred from PCC that is enrolled during the term specified at the listed university. NOTE: This will include students that earned 9 or more PCC concurrent hours that have never attended PCC full-time post-HS.

²GPA information provided by the university via KSPSD submissions.

³New Students = Student new to the listed university as of term specified.

Continuing Student = Student that transferred in but are not new to the listed university for the term specified.

Source: KBOR KHEDS Data System | based on Fall 2020; Compiled by: Lisa Kolm, Data Coordinator

B. KBOR Employment & Wage



03.31.2022

PERCENT OF GRADUATES EMPLOYED IN KANSAS ENTRY YEAR OF EMPLOYMENT

Source of data: Employment and Wages in Kansas by Institution https://submission.kansasregents.org/ibi_apps/bip/portal/KHERS

| | | | | | | ASSOCIATE DEGREES | | | | | | | | | | | | | | | | | |
|------------|---|---|---|---|----------|-------------------|--------|--------|------------|--------|---------|-------|----------|-------|-----------|----------|----------|------------|------------|--------------------|--------------------|--------|--|
| | Pratt Community College ASSOCIATE Degrees | AVERAGE Community College Sector ASSOCIATE Degrees | AVERAGE Technical College Sector ASSOCIATE Degrees | AVERAGE State University Sector BACHELOR'S Degrees | Men Col. | Bardon Co | Butter | Coudo. | Cofferning | Colley | Couries | | Porscor, | | Highon Ch | Hutching | hodenen. | Johnson Co | Konsa Cumh | ^{Laberte} | ^{Aeosh} o | Semora | |
| 2020 GRADS | 51.8% | 56.2% | 76.5% | 54.2% | 50.5% | 35.2% | 71.0% | 46.2% | 30.5% | 53.4% | 54.9% | 55.8% | 45.3% | 56.1% | 45.8% | 64.7% | 17.0% | 61.7% | 58.5% | 59.4% | 72.2% | 47.3% | |
| 2019 GRADS | 54.9% | 57.9% | 71.5% | 55.8% | 57.0% | 35.3% | 72.7% | 55.5% | 26.0% | 50.7% | 50.4% | 47.9% | 41.6% | 64.2% | 42.8% | 64.4% | 28.3% | 66.3% | 63.8% | 56.5% | 72.9% | 46.0% | |
| 2018 GRADS | 49.0% | 53.3% | 72.4% | 51.0% | 56.1% | 27.9% | 66.0% | 52.0% | 25.4% | 45.2% | 53.1% | 31.9% | 40.3% | 47.9% | 49.1% | 64.1% | 28.0% | 59.1% | 60.8% | 65.9% | 67.0% | 27.4% | |
| 2017 GRADS | 59.5% | 55.9% | 70.6% | 49.6% | 56.6% | 28.3% | 68.5% | 41.1% | 25.2% | 50.8% | 59.5% | 45.0% | 46.7% | 45.4% | 46.7% | 64.8% | 35.5% | 63.0% | 58.3% | 56.5% | 69.2% | 40.8% | |
| 2016 GRADS | 63.0% | 55.8% | 66.7% | 51.1% | 57.7% | 29.9% | 69.5% | 53.4% | 29.9% | 48.8% | 51.6% | 43.1% | 46.7% | 45.4% | 51.8% | 63.8% | 42.2% | 60.3% | 65.6% | 60.6% | 70.0% | 33.3% | |

Compiled by: Lisa Kolm, Data Coordinator

PRATT Community College

03.31.2022

AVERAGE WAGES EARNED BY GRADUATES EMPLOYED IN KANSAS ENTRY YEAR OF EMPLOYMENT

Source of data: Employment and Wages in Kansas by Institution https://submission.kansasregents.org/ibi_apps/bip/portal/KHERS

| | | | | 1 | | | | | | | | | ASSO | CIATE DE | GREES | | | | | | | | |
|------------|--|----------|---|---|-------------|-----------|----------|-------------------|-----------|----------|----------|----------|-----------|----------|----------|----------|-----------|----------|-----------|----------|----------|----------|--|
| | AVERAGE Pratt Community College ASSOCIATE Degrees | Sector | AVERAGE Technical College Sector ASSOCIATE Degrees | AVERAGE State University Sector BACHELOR'S Degrees | Men College | Barton C. | Butter | Co ^{rod} | Coferrate | Color C | Could | Dode Oi | fortscott | | Highland | Hutchiso | holopenci | Johnson | tonso Chu | labethe | Meosho | Seward | |
| 2020 GRADS | \$41,810 | \$33,051 | \$38,924 | \$36,608 | \$29,952 | \$32,450 | \$33,245 | \$38,959 | \$27,302 | \$37,050 | \$27,539 | \$32,706 | \$30,077 | \$36,788 | \$29,167 | \$33,858 | \$15,531 | \$30,093 | \$37,190 | \$32,815 | \$43,554 | \$34,340 | |
| 2019 GRADS | \$36,544 | \$31,274 | \$37,533 | \$35,581 | \$28,355 | \$32,583 | \$31,084 | \$32,012 | \$22,463 | \$29,575 | \$28,375 | \$32,319 | \$26,228 | \$29,824 | \$30,068 | \$33,019 | \$17,766 | \$28,773 | \$35,003 | \$33,331 | \$40,931 | \$36,058 | |
| 2018 GRADS | \$28,486 | \$37,139 | \$43,059 | \$43,533 | \$32,891 | \$37,967 | \$35,697 | \$34,145 | \$33,969 | \$37,071 | \$38,126 | \$38,421 | \$36,350 | \$33,704 | \$36,261 | \$41,816 | \$21,570 | \$35,171 | \$43,123 | \$32,777 | \$46,141 | \$26,507 | |
| 2017 GRADS | \$39,397 | \$35,114 | \$42,461 | \$40,938 | \$27,423 | \$34,080 | \$35,556 | \$30,403 | \$27,162 | \$40,710 | \$30,235 | \$33,767 | \$28,990 | \$32,504 | \$24,298 | \$37,735 | \$25,515 | \$33,801 | \$39,761 | \$32,858 | \$44,935 | \$39,567 | |
| 2016 GRADS | \$40,557 | \$34,195 | \$41,382 | \$39,802 | \$26,793 | \$35,282 | \$33,349 | \$33,926 | \$25,088 | \$35,712 | \$32,284 | \$31,110 | \$33,330 | \$32,168 | \$27,862 | \$36,201 | \$25,972 | \$33,330 | \$38,353 | \$29,463 | \$43,265 | \$32,012 | |

Compiled by: Lisa Kolm, Data Coordinator

PRATT Community College

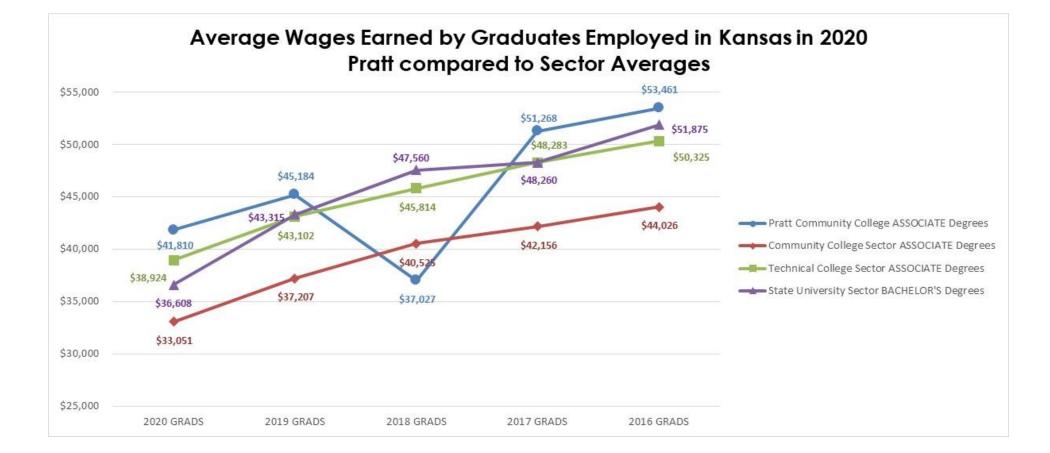
AVERAGE WAGES EARNED BY GRADUATES EMPLOYED IN KANSAS IN 2020

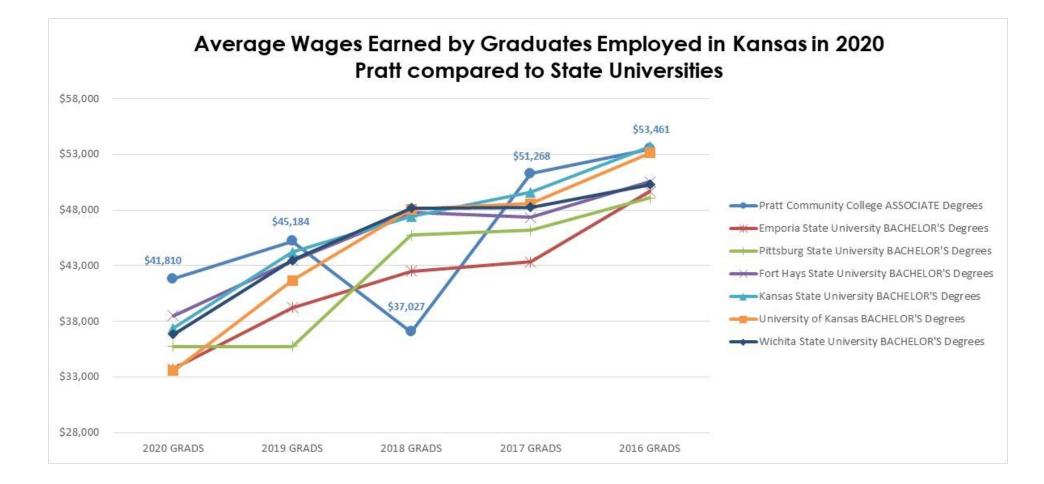
03.31.2022

Source of data: Employment and Wages in Kansas by Institution https://submission.kansasregents.org/ibi_apps/bip/portal/KHERS

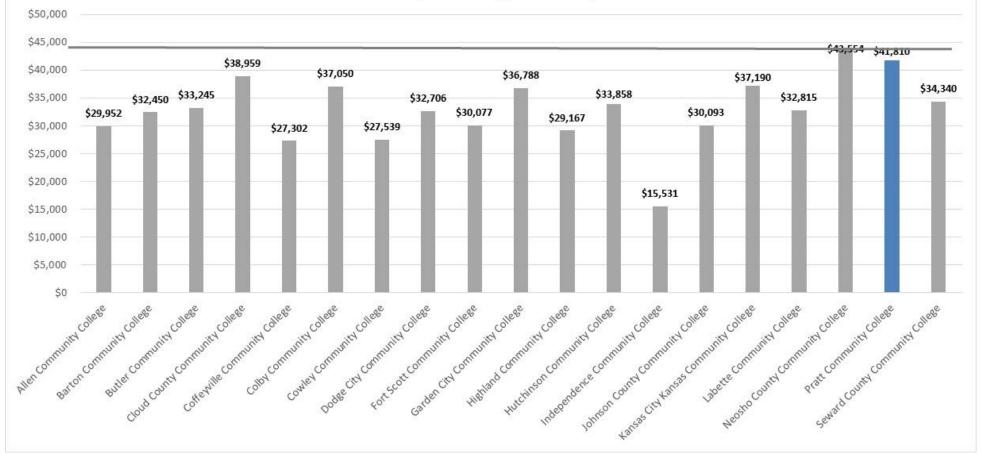
| А | В | С | D | Е | F | G | Н | Ι | J | К |
|------------|-----------|-----------|-----------|------------|------------|------------|-------------------|--------------|---------------|-------------------|
| | | | | | | | | | | |
| | Pratt | Community | Technical | State | Emporia | Pittsburg | Fort Hays | | | Wichita |
| | Community | College | College | University | State | State | State | Kansas State | University of | State |
| | College | Sector | Sector | Sector | University | University | University | University | Kansas | University |
| | ASSOCIATE | ASSOCIATE | ASSOCIATE | BACHELOR'S | BACHELOR'S | BACHELOR'S | BACHELOR'S | BACHELOR'S | BACHELOR'S | BACHELOR'S |
| | Degrees | Degrees | Degrees | Degrees | Degrees | Degrees | Degrees | Degrees | Degrees | Degrees |
| 2020 GRADS | \$ 41,810 | \$ 33,051 | \$ 38,924 | \$ 36,608 | \$ 33,738 | \$ 35,737 | \$ 38,498 | \$ 37,363 | \$ 33,557 | \$ 36,835 |
| 2019 GRADS | \$ 45,184 | \$ 37,207 | \$ 43,102 | \$ 43,315 | \$ 39,235 | \$ 35,737 | \$ 43,459 | \$ 44,215 | \$ 41,660 | \$ 43,464 |
| 2018 GRADS | \$ 37,027 | \$ 40,525 | \$ 45,814 | \$ 47,560 | \$ 42,492 | \$ 45,731 | \$ 47,775 | \$ 47,389 | \$ 48,056 | \$ 48,171 |
| 2017 GRADS | \$ 51,268 | \$ 42,156 | \$ 48,283 | \$ 48,260 | \$ 43,317 | \$ 46,181 | \$ 47,320 | \$ 49,599 | \$ 48,577 | \$ 48,237 |
| 2016 GRADS | \$ 53,461 | \$ 44,026 | \$ 50,325 | \$ 51,875 | \$ 49,643 | \$ 49,079 | \$ 50,528 | \$ 53,711 | \$ 53,110 | \$ 50,284 |

Compiled by: Lisa Kolm, Data Coordinator





Average Wages Earned by 2020 Graduates Employed in Kansas in Entry Year of Employment Community College Comparisons



PERCENT OF GRADUATES EMPLOYED IN KANSAS IN 2020

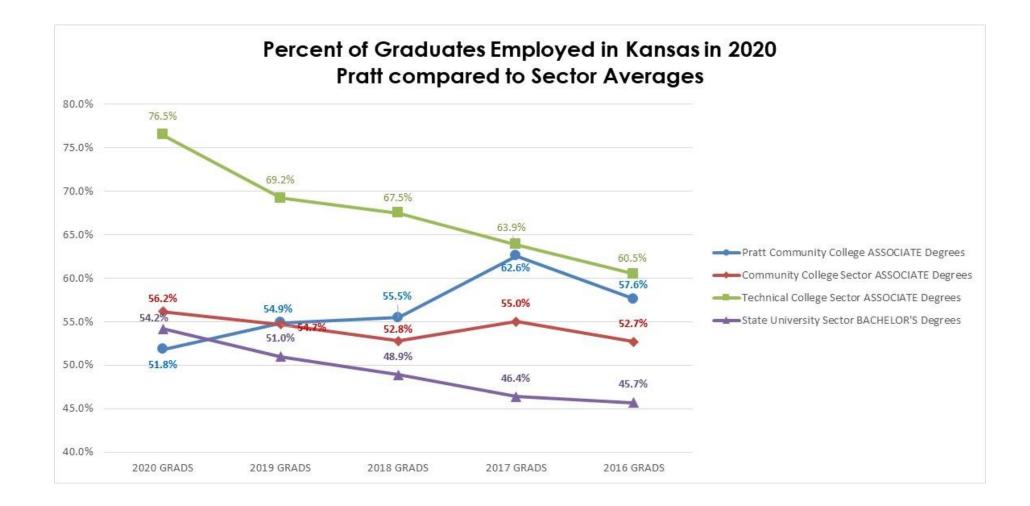


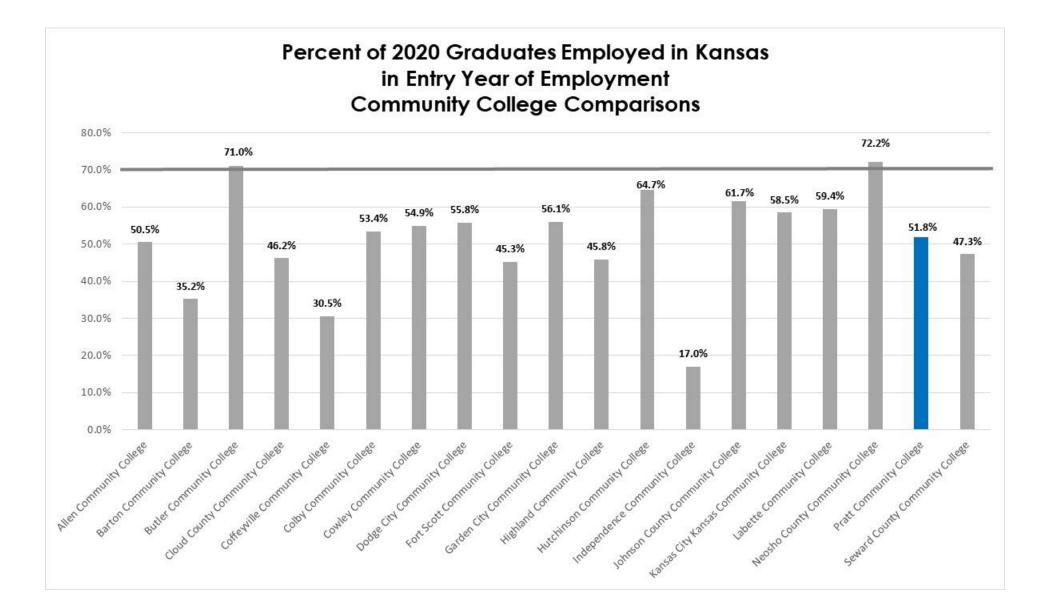
Source of data: Employment and Wages in Kansas by Institution https://submission.kansasregents.org/ibi_apps/bip/portal/KHERS

| А | В | С | D | Е | F | G | Н | I | J | K |
|------------|-----------|-----------|-----------|-------------------|-------------------|-------------------|-------------------|-------------------|---------------|-------------------|
| | | | | | | | | | | |
| | Pratt | Community | Technical | State | Emporia | Pittsburg | Fort Hays | | | Wichita |
| | Community | College | College | University | State | State | State | Kansas State | University of | State |
| | College | Sector | Sector | Sector | University | University | University | University | Kansas | University |
| | ASSOCIATE | ASSOCIATE | ASSOCIATE | BACHELOR'S | BACHELOR'S | BACHELOR'S | BACHELOR'S | BACHELOR'S | BACHELOR'S | BACHELOR'S |
| | Degrees | Degrees | Degrees | Degrees | Degrees | Degrees | Degrees | Degrees | Degrees | Degrees |
| 2020 GRADS | 51.8% | 56.2% | 76.5% | 54.2% | 72.4% | 50.2% | 54.4% | 50.7% | 44.5% | 72.2% |
| 2019 GRADS | 54.9% | 54.7% | 69.2% | 51.0% | 70.5% | 49.9% | 50.8% | 47.5% | 39.7% | 68.6% |
| 2018 GRADS | 55.5% | 52.8% | 67.5% | 48.9% | 71.0% | 47.3% | 51.0% | 46.9% | 35.3% | 66.0% |
| 2017 GRADS | 62.6% | 55.0% | 63.9% | 46.4% | 63.8% | 48.0% | 48.9% | 43.0% | 33.4% | 66.2% |
| 2016 GRADS | 57.6% | 52.7% | 60.5% | 45.7% | 58.3% | 47.2% | 50.5% | 43.7% | 33.5% | 62.0% |

Compiled by: Lisa Kolm, Data Coordinator

11





C. Ranking 4,500 College by ROI (2022)

PRATT CC SUMMARY OF DATA

Key Take-Aways

• Amongst the 19 Kansas community colleges, Pratt has the highest NPV at the 10-, 15-, 20-, 30-, and 40-year mark.

• Compared to Kansas technical colleges, Pratt has the highest NPV at the 10- and 15-year marks and the 2nd highest NPV at the 20-, 30-, and 40-year marks.

• Compared to Kansas public 4-year colleges, Pratt has the highest NPV at the 10- and 15-year marks, the 2nd highest NPV at the 20-year mark, and the 3rd highest at the 30-, and 40-year marks.

• PCC's 10-year NPV of \$236,000 ranks 255 out of 4,500 institutions.

• PCC has the better rate of return at the 10-year mark. From there, PCC moves down in the rank with each subsequent year to the 40-year mark. This is in-line with narrative from the associated press release:

"Meanwhile, colleges that predominantly offer certificates or associate's degrees have the highest return on investment 10 years after enrollment. Twenty-five of the 30 institutions with the best short-term net economic gains primarily grant certificates or associate's degrees. Because these programs require fewer credits to complete, they generally leave students with less debt and allow them to enter the workforce sooner. In the long run, however, the returns of these programs fall behind those of bachelor's degree-granting institutions because students' long-term earnings are lower."

• The share of PCC students earning more than high school graduates 10-years after enrolling is 70%. This is the highest percentage amongst our Kansas community college peers.

- PCC's earnings-debt return ranks 152 out of 4,500 institutions.
- PCC's median 10-year earnings of \$42,203 is the highest amongst our Kansas community college peers.

| Institution | 10-year NPV entry | 10-year NPV | 15-year NPV entry | 15-year NPV | 20-year NPV entry | · · | 30-year NPV entry | 30-year NPV | 40-year NPV entry | 40-year NPV |
|-----------------|----------------------|----------------|----------------------|----------------|----------------------|--------------------|----------------------|--------------------|----------------------|----------------|
| Pratt | 255 | \$236,000 | 431 | \$402,000 | 629 | \$553 <i>,</i> 000 | 899 | \$813 <i>,</i> 000 | 1020 | \$1,026,000 |
| Pratt vs. 19 KS | | | | | | | | | | |
| Community | Pratt ranks | Pratt ranks | Pratt ranks | Pratt ranks | Pratt ranks | Pratt ranks | Pratt ranks | Pratt ranks | Pratt ranks | Pratt ranks |
| Colleges | highest | highest | highest | highest | highest | highest | highest | highest | highest | highest |
| Pratt vs. KS | | | | | | | | | | |
| Technical | Pratt ranks | Pratt ranks | Pratt ranks | Pratt ranks | only MATC | only MATC | only MATC | only MATC | only MATC | only MATC |
| Colleges | highest | highest | highest | highest | is higher | is higher | is higher | is higher | is higher | is higher |
| Pratt vs. KS | Pratt ranks | Pratt ranks | Pratt ranks | Pratt ranks | | | | | | |
| public 4-year | higher | higher | higher | higher | only KU | only KU | кu, & кsu | KU, & KSU | кu, & кsu | кu, & кsu |
| | than all | than all | than all | than all | is higher | is higher | are higher | are higher | are higher | are higher |

Net Present Value¹

¹Net Present Value = The net present value is how much a sum of money in the future is valued today. This metric includes costs, future earnings, and the length of time it would take to invest and earn a specific amount of money over a fixed horizon.

NPV at 10, 15, 20, 20, 40 Years = While this report considers the NPV at a long-term (40 years) horizon to be the most comprehensive benchmark for judging value, some might have different goals that make short-term returns more ideal. This metric gives a net present value at various time horizons.

Scoreboard Measures

| Institution | 40-year NPV ¹ entry rank (amongst 4500) | 40-year NPV ¹ | Share earning more than high school graduates 10-years after enrolling | Earnings- price return ² rank (amongst | Earnings- price | Earnings- debt return ³ rank (amongst 4500) | Earnings- debt | Debt rank (amongst 4500) | Median debt | 10-year earnings rank (amongst 4500) | Median 10- year earnings | Net price rank ⁴ | Net price ⁴ |
|-------------------------------|--|-----------------------------|--|---|-----------------------|---|-------------------|--------------------------------|----------------------|--|--------------------------------|--------------------------------|------------------------|
| Pratt | 1020 | \$1,026,000 | 70% | 434 | 498% | 152 | 667% | 3579 | \$5,500 | 1540 | \$42,203 | 3752 | \$7,061 |
| Pratt vs. 19 KS Community | | | | | | | | | Pratt is 12th for | | | | |
| Colleges | | | | | Pratt has | | Pratt has | Pratt is | lowest | | Pratt has | 1 | Pratt has 8th |
| | Pratt ranks | Pratt has highest NPV | Pratt has highest % | 1 | 7th highest return | | | tied at 8th rank | median debt | Pratt ranks highest | highest | Pratt ranks 12th | 1 |
| Pratt vs. KS Technical | mgnest | Ingliest NP V | iligitest % | rank of 7th among KS | | rank of 4th | | | lower | iligilest | three KS | | price |
| Colleges | | | two KS tech | | KS CC is | { | 8 | five KS tech | median | three KS | tech | six KS tech | lower net |
| | only MATC | only MATC | schools | higher than | higher than | higher than | higher than | schools | debt than | tech | schools | schools | price than all |
| | ranks | has higher | have | | | | | are ranked | | | have higher | rank | KS tech |
| | higher | NPV | higher % | schools | schools | schools | schools | higher | schools | rank higher | earnings | higher | schools |
| Pratt vs. KS public 4-year | | | | | Pratt has | | Pratt has | | Pratt has Iower | all schools | all schools except ESU | Pratt | |
| | | KU, & KSU | all KS 4 yr | Pratt ranks | higher | Pratt ranks | higher | Pratt ranks | median | except ESU | have higher | ranks | Pratt has |
| | KU, & KSU | have higher | have | higher than | return than | higher than | return than | lower than | debt than | rank higher | earnings | lower than | lower net |
| | rank higher | NPV | higher % | all | all | all | all | all | all | than Pratt | than Pratt | all | price than all |

¹Net Present Value = The net present value is how much a sum of money in the future is valued today. This metric includes costs, future earnings, and the length of time it would take to invest and earn a specific amount of money over a fixed horizon.

NPV at 10, 15, 20, 20, 40 Years = While this report considers the NPV at a long-term (40 years) horizon to be the most comprehensive benchmark for judging value, some might have different goals that make short-term returns more ideal. This metric gives a net present value at various time horizons.

²Earnings-Price Return = A ratio that expresses the degree to which earnings 10 years after enrollment are above or below the net price (in percent)—sometimes used to measure return. This measure is included for comparison to show that it does not fully account for a return that has a time horizon.

³ Earnings-Debt Return = A ratio that expresses the degree to which earnings 10 years after enrollment are above or below the median total debt (in percent)—sometimes used to measure return. This measure is included for comparison to show that it does not fully account for a return that has a time horizon.

⁴ Net Price = This is the average cost of attendance, which includes tuition, fees, books and supplies, and living expenses, minus aid received from all sources.

ROI of institutions are calculated using data on the average net price and salary/earnings from the US Department of Education's College Scorecard. An institution will not be listed in the table if either of these are missing. The earnings data from the College Scorecard include only students who received federal financial aid at the time of enrollment. | ROI = in 2020 dollars

- VI. Communication to the Board Donna Meier Pfeifer Thank you card from Kim DeClue for the Avis Mardis Memorial
- VII. Calendar of Events Dr. Calvert

PRATT COMMUNITY COLLEGE CALENDAR OF EVENTS:

June 2022

June 14 – Beaver Building Day

June 20 – Board Meeting; <u>NO DINNER</u>; Meeting at 6:00 p.m. Zoom Meeting ID: 92722945961

July 2022

July 4 – Fourth of July (Office closed, no classes)

July 12 – Virtual Beaver Building Day (via Zoom)

July 14 – Virtual Beaver Building Day (via Zoom)

July 18 - Board Meeting; <u>NO DINNER</u>; Meeting at 6:00 p.m. Zoom Meeting ID: 92722945961

August 2022

August 08 – State of the college Address 9:00 a.m. – 10:00 a.m.

August 14 – Residence Hall Check-In – 9:00 a.m. – 1 p.m. 1:00 p.m. – 5 p.m.

August 17 – Fall Semester Classes Begin

August 20 – 4th Annual Beaver Backer Golf Tournament – Park Hills Country Club

August 22 – Board Meeting – Dinner 5:30 p.m., Meeting 6:00 p.m. Zoom Meeting ID: 92722945961

August 26 -27 – KACCT – Fort Scott Community College

September 2022

September 05 – Labor Day – (No Classes – Office Closed) September 19 – Board Meeting – Dinner 5:30 p.m. – Meeting 6:00 p.m. Zoom Meeting ID: 92722945961

October 2022

October 17 – Board Meeting – Dinner 5:30 p.m. Meeting 6:00 p.m. Zoom Meeting ID: 92722945961

November 2022

November 21 - Board Meeting – Dinner 5:30 p.m. – Meeting 6:00 p.m. Zoom Meeting ID: 92722945961 November 24-25 – Thanksgiving Break (No Classes – Offices Closed)

December 2022

 December 2 -3 – KACCT - Tentatively Neosho Community College
 December 19 - Board Meeting – Dinner 5:30 p.m. – Meeting 6:00 p.m. Zoom Meeting ID: 92722945961
 December 23 – January 2, 2023 – Christmas Break

CONFERENCES/LEADERSHIP INSTITUTE/TRAINING

| | Year 2022 | |
|----------------------------------|------------------------------|----------------|
| Governance Leadership Institute | Aug. 4 – 6 | Washington, DC |
| ACCT Leadership Congress | Oct. 26-29 | New York, NY |
| | | |
| | Year 2023 | |
| ACCT National Legislative Summit | <u>Year 2023</u> Feb. 5-8 | Washington, DC |

VIII. Consent Agenda:

Minutes: Board of Trustee Meeting Minutes of May 16, 2022

- I. Trustee Chair Mike Koler called the meeting to order at 5:35 p.m.
- II. Pledge of Allegiance was led by Trustees

Trustees Present: Mike Koler, Chair, Ed Barrett, Vice Chair (VC), Michele Hamm, Duane DeWeese, Eric Killough, and Stan Reimer

Trustee(s) Absent: Kim DeClue

Administrative Present: Dr. Michael Calvert, President, Kent Adams, VP of Finance and Operations, Lisa Perez Miller, VP of Students and Enrollment Management, Monette DePew, VP of Instruction, Jerry Sanko, Chief Information Officer, Barry Fisher, Executive Foundation Director, Institutional Advancement, Alumni Relations, and Donna Meier Pfeifer, Board Clerk

Administrative(s) Absent:

Media Representation: No representation

Action Item Addition:

Chair Koler asked for a motion to add to the agenda's Action Items the bids for adding Men's and Women's Restrooms in the basement of the Riney Student Center. Trustee Hamm made the motion to add bids for men's and women's restroom in the Riney Student Center to the agenda's Action Items. VC Barrett second the motion. With no further discussion motion passed unanimously.

- III. Introduction of Guest(s) Dr. Calvert Sue DeWeese
- **IV. Recognition of Awards of Excellence** *Dr. Calvert* Late Night Breakfast Volunteers:

<u>Great Western Dining Volunteers</u>: Joshua Mireles, Christina Mireles and Madison Bergkamp

| <u>Staff Volunteers</u> : | |
|---------------------------|--|
| President Calvert | Mathew Scott |
| Monette DePew | Quintin Powell |
| Jerry Sanko | Charles Keefer |
| Tim Swartzendruber | Kenneth Eddy |
| Lisa Perez Miller | Jenitra Shields |
| Kevin Kewley | Brad Luthe – Director of Students & Residence Life |

V. Discussion:

A. MIS Report(s) – Kyle Jackson, Coordinator of Institutional Research & Effectiveness <u>PCC Completion / Transfer Rates</u> Completion Rates - PCC 3 – Year Average IPEDS Grad Rate 41% Transfer Rates – PCC 3 – Year Average Completed or Transferred Within 3 Years

65%

- VI. Communication to the Board Donna Meier Pfeifer, Board Clerk Nothing to report.
- VII. Calendar of Events Dr. Calvert, President No additions or changes were requested

VIII. Consent Agenda – Mike Koler, Chair

Chair Koler asked for a motion to approve the consent agenda as presented. Trustee Hamm made the motion to approve the consent agenda as presented. Motion was seconded by Trustee Killough.

Chair Koler asked if there was an item or items that would like pulled from the agenda for further discussion. No requests were made. With no further discussion motion carried unanimously.

Minutes:

Minutes of the Board Trustee Meeting of the April 18, 2022 were presented. (Complete minutes are listed on <u>http://prattcc.edu/department/board-trustees</u>)

IX. Action Items

Bids for Men's and Women's Restroom Basement of Riney Student Center – Kent Adams, VP of Finance and Operations

Chair Koler asked for a motion to accept the Administration's recommendation bid from J.A. Knight be in the amount of \$115,000.

Motion was made by VC Barrett to accept the Administration's recommendation bid from J.A. Knight in the amount of \$115,000 for the men's and women's restroom in the basement of the Riney Student Center. Motion was seconded by Trustee Hamm.

Mr. Adams had requested bids from the following:

| J. A. Knight Construction | Pratt, KS |
|---------------------------|-----------|
| Kessler Construction | Pratt, KS |
| Jake Ritz Construction | Pratt, KS |

\$115,000 Declined due to backlog No Response

This is approved for this year's Capital Outlay.

With no further discussion the motion passed unanimously.

- Ratify Waiver of Board Policy No. 3-07 Kent Adams, VP of Finance and Operations Chair Koler asked for a motion to approve the Administration request for the solesource purchases in the amount of \$30,000 for the following:
 - 1. <u>Vector Solutions</u> License for staff diversity training in the amount of \$5,000. This vendor was selected by Student Services.
 - 2. OculusIT IT services for security in the amount of \$25,000.

Motion was made by VC Barrett to approve the sole-source purchases from Vector Solutions and OculusIT in the total amount of \$30,000. Trustee Hamm seconded the motion. With no further discussion motion carried unanimously.

Blue Cross Blue Shield Renewal – Kent Adams, VP of Finance and Operations Chair Koler asked for a motion to approve the administrations recommendation renewal of the Blue Cross Blue Shield Fully Funded Plan with no plan changes.

Trustee Hamm made the motion to approve the administration's recommendation for the renewal of the Blue Cross Blue Shield Fully Funded Plan with no plan changes. Motion was seconded by Trustee Killough.

Mr. Adams presented the BCBS renewal plan with a 4.1% decrease. Single - 828.58 Family - 1,883.96 - 2500/5000 - Deductible, 80/20, Office Visit, Copay 35/70

With no further discussion passed unanimously.

Policy Reading(s) - Dr. Calvert, President

Chair Koler asked for a motion to accept Administration's recommendation of no change to the following policies: 2-01 – *Mission Statement and Statement of Institutional Purpose* 2-02 – *Statement of Philosophy* 2-04 – *Institutional Core Values* 6-01 – *Vision*

Trustee Hamm made the motion to waive the second reading and to accept the Administration's recommendation of no change and to waive the second reading on policies 2-01, 2-02, 2-04 and 6-01. Motion was seconded by VC Barrett. With no further discussion motioned passed unanimously.

X. Oral Reports

Faculty Report – Carol Ricke, PHEA President

Carmen Forest - Carmen had the following guest speakers in her classes: *Personal/Community Health* Joy Schwartz, sexual assault/rape culture on campuses Rocky Robinson, gun information/gun control Garry Tate, Domestic Violence Amy Clarkson, Hospice Eric Larrison - Mortuary behind the scenes tour

Nutrition Jodi Drake, Grocery Shopping Savvy for College students Stephanie Becker, final wrap-up for semester

Then on Monday I am going to be interviewed by Kim DeClue for an article that is with her new job.

Misty Beck & Brad Herndon

- The performing Arts Department has been super busy and just concluded the production of Wizard of Oz.
- ✓ Encore will be touring this month and has their finale concert April 24 at 2:30pm
- ✓ Choir and jazz band will have a concert on May 1.
- ✓ We are finalizing plans for the end of the year trip to Tennessee
- ✓ Continuing to recruit hard for Fall 2022! After finishing the musical in early April, Encore began tour season.
- ✓ We have been able to have a modified tour season this year as some schools have been willing to have guests again. We have also performed at a number of nursing homes. These tours have taken us to the communities of Kingman, Cunningham, Turon and Stafford. We have done three church shows as well. Continue our outreach to the nursing homes in Pratt and had our first tornado warning at a nursing home Monday where we helped move residents to the hall shelter areas and then sang in the shelters. There's a first time for everything
- ✓ Encore will host a live music night at N' Cahoots downtown
- \checkmark Sing at the auction.
- ✓ Hosted the State Large Choral Group Music Festival for our area in April and Brad has judged several festivals as well. This is a great opportunity for him to renew relationships with colleagues and meet new ones. This is so beneficial for recruiting!

VP Monette DePew

Shooting Team and Rock Robinson - Team participated at Nationals

Stephanie Wiese

Attended the HLC convention in Chicago, attended sessions on assessment of learning (as a member of FALC); incorporating diversity and belonging into curriculum; a program that seeks to build classroom rigor, inclusiveness, support, and engagement; and others.

Phi Theta Kappa and Kappa Beta Delta Induction Ceremony

The Induction Ceremony was in the Riney Student Conference Center.

Awards Ceremony

The annual Awards Ceremony will be held on April 26 at 7:00 p.m. in the auditorium.

Science Department

Science continues their demonstrations/experiments in elementary and middle schools. Intent is to reach out to other schools within the PCC's service area.

Staff Senate Report – *Charles Keefer, Senate President* <u>Staff Senate Chili Competition</u>

- After hosting a chili competition in the Fall, Senate decided to create a traveling spatula and shadow box for the winner of the competition each year. Jason Ghumm won the competition year 2022.
- <u>Staff Senate Campus Cookout:</u>

Hosted the spring campus cookout on April 27th. Appreciation was expressed to Great Western Dining for a great meal, the many campus departments and committees who helped sponsor this event. Thanks for Kim Albright for coordinating this event and to Dr. Calvert for grilling.

• <u>Staff Senate Staff Feature:</u>

Continued to feature staff members in the monthly newsletter as a way to get to know staff better and promote what staff are doing on campus.

• <u>Staff Senate Strategic Plan</u>

The organization is in the beginning stages of developing a new strategic plan with three-four action items to focus on in the coming year. As a part of this process we are reviewing the previous action items set by the group, reviewing the constitution and by-laws, and gathering feedback from fellow staff. The goal is to have the new action items identified and put into a plan by the end of the summer.

Athletic Report – Tim Swartzendruber, Athletic Director

- Tennis hosted Region VI Tournament at Maize South HS April 30-May 1. Cowley won Region-ranked #1 in nation. Seward County placed 2nd-ranked #2 in nation. Barton County placed 3rd-ranked #6 nationally. Pratt placed 4th-ranked #9 in the nation. NJCAA National Tournament in Tyler, TX, May 16-19.
- NJCAA National Track Meet May 19-21 in Hutchinson.

Social Media

- Gobeaversports.com website
- Twitter: @PrattBeavers (1627 followers as of May 2; 1593 last month)
- Facebook: Pratt Community College Athletics
- Instagram: @PrattBeavers 740 followers as of May 2, 727 last month)
- Tik Tok: @PrattBeavers

<u>Other</u>

- Fourth Annual Beaver Backer Golf Tournament set for August 20 at Park Hills
- Women's Flag Football on all three television networks in Wichita!
- Devon Dawson, sophomore wrestler who was NJCAA National runner-up in 285# division, has qualified for U.S. National Team in two different classifications: 130 KG Greco Style and 125 KG Freestyle. Will attend trials in June to see if he makes final spots on team.
- Jacob Mitchell, sophomore wrestler, and Chariah Daniels, sophomore women's basketball player, selected Male and Female Athlete of Year

<u>Tennis Team</u> – Team qualified see the At Large Bid to go to the National tennis tournament. Team won all single matches and advanced in all single matches. Won #3 double.

<u>Baseball Team</u> – Finished 7th in the conference and qualified for the playoffs. <u>Track Team</u> – NJCAA National will be held in Hutchinson.

Chief Information Officer – Jerry Sanko

Information Technology Project Update:

Updating media in room 312: (Equipment Delayed)

Matt Pruitt from SolutionZ notified us on 2 May that two pieces of equipment that are core to the project will not arrive prior to June 6th. There is no estimated ship date for those items.

Multi-Factor Authentication (MFA) project: (72% complete)

- Find a solution (complete)
- Shape environment (network and cloud services) allow for the MFA architecture to be applied. (complete)
- Setup the MFA solution (complete)
- Phased rollout of the solution to the employees
- Software desktop installation
- Issuing tokens
- o **Training**

Comprehensive Leave Management and Time Matrix: (no change to the project) Mobile Device Management (20% complete)

Working with vendor to get the profiles adjusted. Enrolling devices into the system.

New Welding Building:

ISP (internet) is in place and three access points installed. Network video recorder, six internal security cameras (two installed) have been received waiting on the four outside cameras. Computer network wiring is complete waiting on desks to arrive in order to put the student computers in.

Security Compliancy Program

A new requirement for Gramm Leach Bliley Act (GLBA) compliancy.

Effective this year, institutions are required to adopt a comprehensive and documented information security program focused on safeguarding all institutional data. As part of this, a Chief Information Security Officer (CISO) must be designated to implement and manage your institution's information security program. We have contracted OculusIT (200 hours) to make sure we are on the right track and to have some assistance with the interpretation/understanding of all the Federal compliances, formal documentation assistance, policy and process development, and proper risk assessment for all departments that handle sensitive information is done correctly. Having OculusIT's assistance will allow for an IT employee to get the proper training to fill the role of the CISO and assume the security program responsibilities upon completion of OculusIT contract.

Planning Summer Projects

Labs 32 and 34 (49 computers, 1 laptop, two printers) for machine and potential desk replacement.

Faculty and Instructional Technology are reviewing SMARTboard replacement options. Lockable switch racks for EPT and Automotive.

Removing old security camera equipment from the dorms.

Update dorm common computers (11 computers).

Update 432 (17 computers from the 32/34 replacement).

Teacher machines in rooms 2, 3, 35, 36 replacement.

Data Services Department Update:

Compiling data for the KBOR Performance Agreement Goals Preparing monthly National Student Clearinghouse data submissions Beginning data preparations for annual KBOR KSPSD collection SPuR review Period ended April 15 - Feedback reports have been compiled Continuing with Goal Tracking reports, Track Recruiting reports, Enrollment Reports, and other daily/weekly/monthly reports.

Etrieve was upgraded April 25th

Several forms were migrated to Etrieve from the old Online forms system (Apr 14th) Working on several updates and improvements to existing processes Working with Softdocs to assist with authentication changes, as well as to plan one-onone training

Foundation Report – Barry Fisher, Executive Director

The 34th Annual Scholarship Auction was a tremendous success. Set a new record! The fundraising goal for the auction was \$90,000. Total as of the date of this report is \$99,889. Typically receive some gifts after the event. It is still possible that we will reach the \$100,000 mark. Happy to report that we had 100% participation from the Board of Trustees and from the PCC Administration. Your generosity was critical to the success of the event. Thank you!

Our Fundraising Target



KACCT – Michele Hamm, KACCT Past President

Trustee Hamm and Dr. Calvert filled out the evaluation form for Heather Morgan, KACCT Executive Director. KACCT June 3-4, 2022 will be at Colby Community College.

ACCT/NLS – Dr. Calvert, President

Trustees Ed Barrett and Eric Killough and Dr. Calvert will be attending the ACCT Leadership Congress in New York City, October 26 – 29, 2022.

AACC (American Association of Community Colleges) – Dr. Calvert, President

Other:

Nothing was presented

XI. Wrap Up

Comments from the Public – No representation from the public

Comments from the President – Dr. Calvert, President

- 1. Participated in Taxing Entities meeting.
- 2. Participated in weekly Presidents meetings.

- 3. Participated in KBOR meeting in person.
- 4. Participated in Technical Education Authority Virtual meeting.
- 5. Held bi-monthly President's Advisory Council on campus.
- 6. Attended AACC Annual Conference in New York City.
- 7. Participated with President's Cabinet in virtual meeting with Student Leadership Council.
- 8. Facilitated All-Employee meeting
- 9. Participated in Faculty negotiations with Administrative Team.
- 10. Met with Nursing Advisory Council virtually.
- 11. Participated in KJCCC meeting in Hutchinson.
- 12. Gave welcome at Student Academic and Athletic Awards recognition.
- 13. Helped cook lunch staff cookout/picnic.
- 14. Participated in leadership panel for Leadership 2000+.
- 15. Attended ITC Scholarship recognition for EPT students.
- 16. Attended PCC 34th annual scholarship auction.
- 17. Facilitated budget discussion with faculty and staff.
- 18. Helped cook and serve late night breakfast for students.
- 19. Attended ACCT Western Regional virtual meeting.
- 20. Participated in commencement exercises.

<u>Nursing Program</u> – Waiting on final approval from Barton Community College (BCC) for the ADN program. KSBN did a complimentary site visit on the PCC campus in conjunction with BCC. Official report will be in June 2022.

<u>Memorandum of Understanding (MOU)</u> – In conversation with BCC to do the LPN program. If accomplished it would most likely be in the Fall of 2023.

If PCC suspends the LPN program the college has 18 months to maintain it and a Director of Nursing on staff is required. Even without a program. To bring the program back is basically starting at step 1. Dr. Calvert's recommendation is to deactivate the program, not suspend it.

With the consensus and approval from the Board, Dr. Calvert will write a letter to KSBN stating PCC will discontinue the LPN program.

Campus Culture Task Force – Cabinet has agreed to 2 of their recommendations:

- 1. <u>Reinstate the Longevity Pay Policy</u> estimated impact to the annual budget of \$25,000. Tool for retention bonus and potential employee recruitment.
- 2. <u>Friday Work Hours</u> Close the offices on campus at Noon on Friday. A 36 hour work week, pay remains the same as a 40 hour week. Implement the policy for one year, assess it, obtain feedback, review it and a decision made from this information. This does not mean the campus closes on Friday's, just the offices. Ms. DePew will work with the faculty schedule and options pertaining to classes. This would start May 31, 2022.

<u>Instituting a Chat Bot</u> on the home webpage. This would be 24 – 7, for customer service and accessible on the web.

The Board's consensus was to go forward with the recommendations.

Comments from the Board Vice Chair – *Mike Koler, Chair*

Chair Koler had nothing to report.

XII. **Executive Session for Non-Elected Personnel Matters**

XIII. **Meeting Adjourned**

6:19 p.m. Chair Koler asked for a motion to adjourn the general session. VC Barrett made the motion to adjourn the meeting. Motion seconded by Trustee Hamm. Motion carried unanimously.

Minutes Recorded by: Donna Meier Pfeifer, Board Clerk > Personnel – Rita Pinkall, Director (report given by Dr. Calvert)

June 2022

APPOINTMENTS

| Jake Hart | Head Athletic Trainer |
|--------------------|-------------------------------------|
| Paige Huber | Admissions Representative/Recruiter |
| Elizabeth Holloway | Admin Asst to VP of Students & EM |

RESIGNATIONS/TERMINATIONS

| Montana Kocher | Office Assistant – Student Services |
|-----------------|---|
| Ryan Anderson | Head Softball Coach/PASS Coordinator |
| Diana Mitzner | Director of Nursing |
| Jenitra Shields | Women's Flag Football Coach/Residential Supervisor |
| Jason Deel | Assistant Women's Basketball Coach/IT General Support |
| | |

ADJUNCT 2022 CONTRACTS

| HOC102-O-1E Certified Medication Aide |
|--|
| HOC102-O-2E Certified Medication Aide |
| HOC101-O-1E Nurse Aide I |
| HOC104-O-1E Certified Medication Aide Update |
| BUS177/SOC178 Human Relations |
| |

FALL 2022 CONTRACTS

Dave Chambers Mark Freeman Mark Freeman Jason Ghumm Jake Hart **Bradley Herndon** Sarah Jackson Ken Kepley Ken Kepley Ken Kepley Lori Montgomery Lori Montgomery Lori Montgomery Lori Montgomery John Patton John Patton **Barrett Smith** Angie Tatro Jerry Thompson Stephanie Wiese **Stephanie Wiese** Heather Wilson

BIO125-O-1E General Biology ART133-O-1E/EDU133-O-1E Elementary School Art ART139-O-1E Art Appreciation BIO278-O-1E Anatomy & Physiology HPR292-R-1P Care and Prevention of Sports Injuries MUS176-O-1E Introduction to Music MTH178-O-1E College Algebra HPR125-O-1E Psychology of Sport HPR123-O-1E Concepts & Applications of Exercise Science HPR123-R-1P Concepts/Apps of Exercise Science AGR132-O-1E Animal Science AGR134-O-1E Livestock Production **AGR176-O-1E Horse Production** AGR215-O-1E Principles of Food Science & Food Systems **BUS235-O-1E Microcomputer Office Applications I** BUS201-O-1E Web Page Design AGR133-O-1E Crop Production **BUS158-O-1E Office Technology** PSY132-O-1E Developmental Psychology ENG135-O-1E Writing for the Workplace ENG176-O-1E English Composition I COM276-O-1E Public Speaking

STAFF CONTRACT APPOINTMENTS for 2022-2023 DIVISION OF INSTRUCTION

| Laurie Ackerman | Secretary, Allied Health (1.0 FTE) |
|--------------------|--|
| Cathy Blasi | Admin Asst. to VP of Instruction (1.0 FTE) |
| Theresa Gee | Secretary, Technical Programs (1.0 FTE) |
| Erica Meitler | Director of Allied Health (1.0 FTE) |
| Leah Patterson | Faculty Secretary (.60 FTE) |
| Dee Pritchett | Library Clerk (.73 FTE) |
| Hanna Short | Online Learning Coordinator (1.0 FTE) |
| Frank Stahl | Director of Learning Resources (1.0 FTE) |
| Brenda Sterneker | Faculty Secretary (.60 FTE) |
| Richard Villanueva | Instructor (.50 FTE) |

INFORMATION TECHNOLOGY

| Nathan Buchmueller | Coordinator of Instructional Technology (1.0 FTE) |
|--------------------|---|
| Kyle Jackson | Coordinator of Institutional Research & Effectiveness (1.0 FTE) |
| Lisa Kolm | Data Coordinator (.60 FTE) |
| Anders Lindanger | Document Management Coordinator (1.0 FTE) |
| Juan Perron | Computer Specialist (Network Ops) (1.0 FTE) |
| Juan Perron | Computer Center Responder (Supplemental) |
| Pake Sipes | Computer Specialist (Software Support) (1.0 FTE) |
| Thomas Wilkinson | Computer Specialist (Server Ops) (1.0 FTE) |

FINANCE AND OPERATIONS

| I MAICLAID OI LK | Anons |
|-------------------|--|
| Kimberly Albright | Accounts Payable Clerk (1.0 FTE) |
| Mike Allison | Painter/Carpenter (1.0 FTE) |
| Colby Branscom | Custodian (1.0 FTE) |
| Larry Clay | Custodian (1.0 FTE) |
| Lucas Cordeiro | Asst. Director of Financial Aid (1.0 FTE) |
| Michael Emmott | Custodian (1.0 FTE) |
| Rose Frame | Director of Financial Aid (1.0 FTE) |
| Ethan Gillig | Custodian (1.0 FTE) |
| Cher Gruver | Student Accounts Clerk (1.0 FTE) |
| Janice Hayes | Switchboard Operator (.61 FTE) |
| Brian Hlavachick | Custodian/Maintenance (1.0 FTE) |
| Darrell Kruse | Custodian/Groundskeeper (1.0 FTE) |
| James Lemon | Snack Bar Supervisor (.60 FTE) |
| Sharon Lukens | Custodian (1.0 FTE) |
| Mary Marquardt | Custodian (1.0 FTE) |
| Cheryl McCollum | Switchboard Operator (.62 FTE) |
| Andre Morris | Custodian (Athletic Lateral) (.49 FTE) |
| Leah Patterson | Financial Aid Office Asst. (.40 FTE) |
| Tim Renner | Custodian (1.0 FTE) |
| Julie Shriver | Financial Aid Counselor (1.0 FTE) |
| Tanner Sipes | Maintenance/HVAC/Plumbing & Electric (1.0 FTE) |
| Eric Strobel | Cashier (1.0 FTE) |
| Mario Tursini | Security Officer (1.0 FTE) |
| Janie Whitman | Admin. Asst. to VP of Finance & Operations (1.0 FTE) |
| Al Wiese | Director of Facilities (1.0 FTE) |
| Al Wiese | Facilities Maintenance Responder (Supplemental) |
| Christy Wright | Controller (1.0 FTE) |
| Lelanne Zimmermar | n Payroll Accountant (1.0 FTE) |
| | |

EXECUTIVE MANAGEMENT

| Krystal Eck | Asst. to the Director of Personnel (1.0 FTE) |
|---------------------|--|
| Barry Fisher | Exec. Dir. of Institutional Advancement & Alumni Relations (1.0 FTE) |
| Donna Meier Pfeifer | Admin Asst. to the President (1.0 FTE) |
| Rita Pinkall | Director of Personnel (1.0 FTE) |

ATHLETICS

| Ashley Burnett | Head Women's Soccer Coach (.67 FTE) |
|--------------------|--|
| Kenny Eddy | Head Men's Basketball Coach (1.0 FTE) |
| Daulton Horton | Asst. Baseball Coach (.50 FTE) |
| Jeret Johnson | Tennis Coach – Men's & Women's (1.0 FTE) |
| Charles Keefer | Sports Information Director (.51 FTE) |
| Kenneth Kepley | Head Wrestling Coach (.67)/Fitness Center Coordinator (.33) (1.0 FTE) |
| Kevin Kewley | Head Men's Soccer Coach (.67 FTE) |
| Russell Laverentz | Admin. Asst. to Athletic Dir. (.50 FTE), Asst. AD (.50 FTE) |
| Andre Morris | Assistant Track Coach, Field Events (.51) |
| Shae Napier | Head Cheer/Dance Coach (.67 FTE) |
| Quintin Powell | Head Cross Country Coach/ Asst. Track Coach (.67 FTE) |
| Todd Reller | Head Men's Baseball Coach (.67)/Groundskeeper (.33) (1.0 FTE) |
| Eric Rodewald | Head Women's Basketball Coach (1.0 FTE) |
| Mathew Scott | Director Track & Field, Cross Country/Head Track & Field Coach (.67 FTE) |
| Richard Villanueva | Assistant Baseball Coach (.50 FTE) |

STUDENT SERVICES

| Elizabeth Britton | Director of Admissions (1.0 FTE) |
|-------------------|--|
| Ashley Burnett | Admissions Representative/Recruiter (.33 FTE) |
| Leigh Ann Hall | College Health Nurse (.50 FTE) |
| Ashlyn Hatley | Associate Director of Special Program Admissions (1.0 FTE) |
| Amy Jackson | Director, Student Success Center/Testing Coordinator (1.0 FTE) |
| Charles Keefer | Residential Supervisor (.49 FTE) |
| Kevin Kewley | Residential Supervisor (.33 FTE) |
| Pamela Kuemin | Student Success Specialist (1.0 FTE) |
| Cindy Lambert | Student Success Specialist (1.0 FTE) |
| William Lee | Website Development & Maintenance |
| Robin Lemon | Office Assistant, Student Services (1.0 FTE) |
| Brad Luthe | Director of Students & Residence Life/Residential Supervisor (1.0 FTE) |
| Caitlin Miller | Registrar (1.0 FTE) |
| Rose Ohlsen | Assistant Registrar (1.0 FTE) |
| Quintin Powell | Residential Supervisor (.33 FTE) |
| Audra Rogers | Director of Marketing Communication & College Relations (1.0 FTE) |
| Tammie Sanko | Staff Assistant, Student Services (1.0 FTE) |
| Mathew Scott | Residential Supervisor (.33 FTE) |
| Brittany Urenda | Student Success Specialist (.33 FTE) |
| Amanda Wade | Licensed Professional Counselor (1.0 FTE) |
| Shelby Wager | Assistant Director of Admissions (1.0 FTE) |
| | |

SEARCHING

Adjunct Clinical Instructors, Allied Health Asst. Athletic Trainer Asst. Men's Basketball Coach/Residential Supervisor Assistant Women's Basketball Coach/Residential Supervisor Computer Specialist (Support) Custodian (part-time) Daytime Security Officer Evening Security Officer (part time) Evening Security Officer (full time) Head Softball Coach/PASS Coordinator Maintenance/ Bus Driver Marketing Comm. & College Relations Spec. Office Assistant – Student Services Women's Flag Football Coach/Residential Supervisor Data Services Assistant (on hold) Director of IT (on hold) eSports Coach (.25 FTE) *(new position)* – (on hold) Custodian (full time / on hold) Office Assistant – Student Services (on hold)

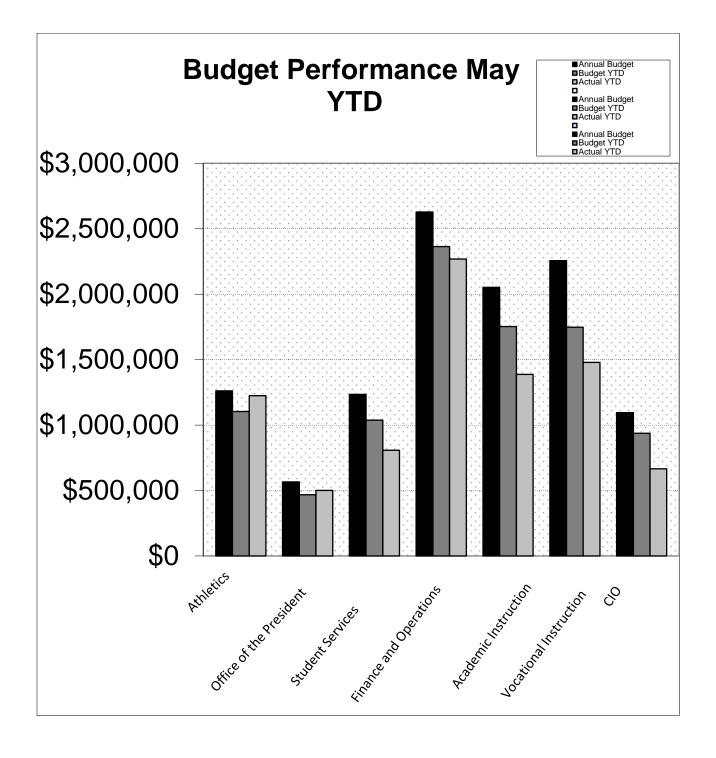
Financial Report – *Kent Adams*

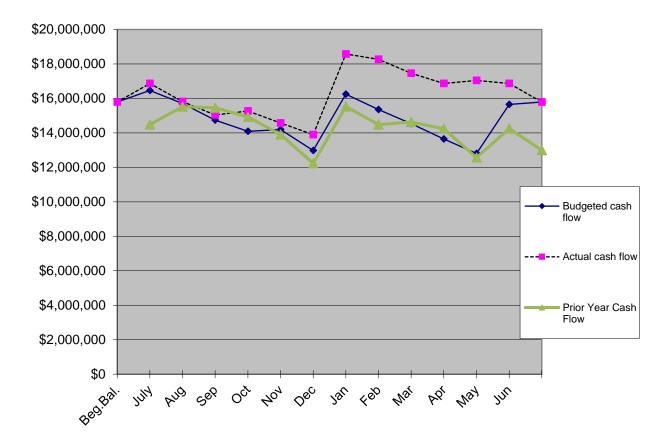
Combined General and Vocational Funds

| | YTD BUDGET | YTD ACTUAL | DIFFERENCE | |
|---------------------------------|----------------------------|----------------------------|--------------------------|--------------------------|
| REVENUES: | | | | |
| GENERAL FUND VOCATIONAL FUND | \$7,283,392 \$2,254,671 | \$7,060,782 \$2,558,557 | (\$222,610) \$303,886 | Unfavorable Favorable |
| TOTAL COMBINED | \$9,538,063 | \$9,619,339 | \$81,275 | Favorable |
| EXPENDITURES: | | | | |
| GENERAL FUND VOCATIONAL FUND | \$8,384,948 \$2,326,620 | \$7,349,611 \$2,097,607 | \$1,035,337 \$229,013 | Favorable Favorable |
| TOTAL COMBINED | \$10,711,568 | \$9,447,218 | \$1,264,350 | Favorable |
| NET REVENUE (LOSS) | -\$1,173,504 | \$172,121 | \$1,345,625 | Favorable |

<u>Revenue</u> through May is running \$81K favorable. This compares to \$74K favorable in April. Tuition is \$79K under budget due to low enrollment. Ad Valorem tax is \$123K unfavorable due to budget time-phasing. Delinquent taxes are running \$30K over budget. Motor vehicle taxes are \$61K over budget. Excel CTE is \$110K favorable due to increased high school CTE courses. Miscellaneous income is over budget \$78K due to payment plan revenue.

<u>Expenditures</u> are running \$1,264K favorable in May. This compares to an underrun of \$1,090K in April. Current trend is favorable, offsetting the 3.0% enrollment shortfall.





Net Revenue & Expenditures Budget/Actual

PRATT COMMUNITY COLLEGE BOARD OF TRUSTEES June 20, 2022

For the Month May 31, 2022

ANALYSIS OF BUDGET OVER RUNS 10% OVER YEAR TO DATE

| 11-5576 | (\$43,132) | OB – Cheer | |
|---------|--------------------------------------|------------------------------|--|
| | 601 – (\$25,832) 700 - (\$23,227) | Travel Supplies/Equipment | |

EXPLANATION: Travel over annual budget \$24K and supplies/equipment over annual budget \$26K. Overrun will be covered with auxiliary funds.

| 11-5578 | (\$27,944) | OB - Wrestling | | |
|---------|--------------------------------------|--------------------|--|--|
| | 601 – (\$18,357) 700 – (\$ 9,088) | Travel Supplies | | |

EXPLANATION: Travel is \$25K over annual budget and supplies are over the annual budget \$5K over annual budget. Auxiliary funds will cover annual overrun.

PRATT COMMUNITY COLLEGE

BOARD OF TRUSTEES

June 20, 2022

FINANCE COMMITTEE MINUTES

- The finance committee met with the Vice President of Finance and Operations, Tuesday June 5, 2022. The committee reviewed the cash disbursements for the month of May 2022.
- **Recommendation:** The committee recommends the cash disbursements for the month of May 2022 be approved. No major trends were identified.

The presidential and board travel expenses were reviewed.

Recommendation: No problems or exceptions noted.

Other Items: No other items were discussed.

Weekly Enrollment Report – *Lisa Perez Miller, VP of Student Enrollment Mgmt.*

Enrollment Update & Board Report – June 13, 2022

1. <u>2022-2023 Academic Year</u> – Credit hour production for the academic year is 9,618 or a 7.9% increase for the same period in 2021.

2. Summer 2022 Semester Enrollment

- Summer Semester credit hour production is 2,086 or a -6% decrease compared to the same period last year.
- Student headcount is 427 or a 1% increase compared to the same period last year.

3. Fall 2022 Semester Enrollment

- Fall Semester credit hour production is 7,532 or a 12% increase for the same period last year.
- Student headcount is 561 or a 3% increase for the same period last year.
- EduKan credit hour production is 336 or a 10% increase for the same period in 2021.
- Pratt Online credit hour production is 807 or a 19% increase for the same period in 2021.
- Outreach credit hour production is 1,098 or a 5% increase compared to the same period last year.
- College Start/High School enrollment is 837 credit hours or a -12% decrease compared to the same period in 2021.
- Credit hour production for the "Nine Core County Region" (*Barber, Comanche, Harper, Kingman, Kiowa, Pratt, Reno, Sedgwick, Stafford*) is 3,294 credit hours or an 8% increase compared to the same period in 2021.

4. Fall 2022 Residence Hall Occupancy

July 12

•

• Residence hall *contract status* to date is 83% or 282 students compared to 65% or 211 students for the same period in 2021. *Note: Maximum occupancy is 356; currently 16 spots are being used by staff or set aside for COVID-19 quarantine/isolation rooms. Spots available for a residence hall dorm plan=340.*

5. Upcoming All-Campus Recruiting & Enrollment Event Dates

- June 14 Beaver Building Day (in-person)
 - Beaver Building Day (virtual)
- July 14 Beaver Building Day (virtual)

PRATT Community College

Weekly Enrollment Report

Academic Year Comparisons

| Credit Hours by Term | AY 2022-23 | % Change from | AY 2021-22 | | AY 2020-21 | |
|---|-----------------------------|---------------------------|-----------------------------|-----------------|-----------------------------|-----------------|
| - | YTD 6/13/2022 | 2021-22 YTD | YTD 6/12/2021 | FINAL | YTD 6/15/2020 | FINAL |
| Summer | 2,086 | -6% | 2,208 | 2,107 | 2,291 | 2,207 |
| Fall | 7,532 | 12% | 6,708 | 12,122 | 6,739 | 12,412 |
| Spring | 0 | | 0 | 10,475 | 0 | 10,901 |
| Total AY Credit Hours | 9,618 | 7.9% | 8,916 | 24,704 | 9,030 | 25,520 |
| | | % Change | | | | |
| Credit Hours by Tuition Plan | AY 2022-23 | from | AY 2021-22 | | AY 2020-21 | |
| Credit Hours by Tuition Plan | AY 2022-23 YTD 6/13/2022 | | AY 2021-22 YTD 6/12/2021 | FINAL | AY 2020-21 YTD 6/15/2020 | FINAL |
| Credit Hours by Tuition Plan Kansas Rate | | from | | | | |
| | YTD 6/13/2022 | from 2021-22 YTD | YTD 6/12/2021 | FINAL | YTD 6/15/2020 | FINAL |
| Kansas Rate | YTD 6/13/2022 6,946 | from 2021-22 YTD 7% | YTD 6/12/2021 6,485 | FINAL 16,731 | YTD 6/15/2020 6,371 | FINAL 17,881 |

Summer Semester Comparisons

| | Summer 2022 | | Summer 2021 | | Summer 2020 | |
|------------------------------------|---------------|------------------|---------------|-------|---------------|-------|
| | | % Change from | | | | |
| | YTD 6/13/2022 | SU21 YTD | YTD 6/12/2021 | FINAL | YTD 6/15/2020 | FINAL |
| Overall | | | | | | |
| | 0.000 | | 0.000 | 0.107 | 0.001 | 0.007 |
| Total Credit Hours | 2,086 | -6% | 2,208 | 2,107 | 2,291 | 2,207 |
| F.T.E. | 139 | -6% | 147 | 140 | 153 | 147 |
| Headcount | 427 | 1% | 423 | 420 | 450 | 441 |
| Pratt Campus/Outreach | | | | | | |
| Pratt Campus | 164 | -4% | 170 | 178 | 181 | 151 |
| eLearning (all on-line, not video) | 1.798 | -7% | 1,926 | 1,829 | 2,030 | 1,988 |
| Outreach (not on-line) | 124 | - 10 | 112 | 100 | 2,000 | 68 |
| Outreacti (not on-time) | 124 | | 112 | 100 | 80 | 68 |
| By Division | | | | | | |
| Arts & Sciences | 1 501 | 504 | 1.671 | 1 501 | 1 769 | 1.022 |
| | 1,591 | -5% | 1,671 | 1,591 | 1,762 | 1,677 |
| Technical Education | 495 | -8% | 537 | 516 | 529 | 530 |



Weekly Enrollment Report

SUMMER

eLearning: Pratt On-Line & EDUKAN

| | | % Change | | | | |
|---------------------|---------------|----------|---------------|-------|---------------|-------|
| | Summer 2022 | from | Summer 2021 | | Summer 2020 | |
| | YTD 6/13/2022 | SU21 YTD | YTD 6/12/2021 | FINAL | YTD 6/15/2020 | FINAL |
| EDUKAN | 1,185 | -6% | 1,263 | 1,230 | 1,508 | 1,438 |
| Pratt On-Line | 613 | -8% | 663 | 599 | 522 | 550 |
| Total PCC eLearning | 1,798 | -7% | 1,926 | 1,829 | 2,030 | 1,988 |

| | | Outrea | ıch | | | |
|---|---------------|------------------|---------------|-------|---------------|-------|
| Ground courses that are not on the Pratt Campus | Summer 2022 | % Change from | Summer 2021 | | Summer 2020 | |
| | YTD 6/13/2022 | SU21 YTD | YTD 6/12/2021 | FINAL | YTD 6/15/2020 | FINAL |
| Outreach by Location | | | | | | |
| Concurrent Ground* | 0 | | 0 | 0 | 0 | 0 |
| Coffeyville | 56 | 27% | 44 | 36 | 28 | 36 |
| Dodge City | 24 | -14% | 28 | 24 | 8 | 8 |
| Greensburg | 0 | | 0 | 0 | 0 | 0 |
| Kingman | 0 | | 0 | 0 | 0 | 0 |
| Medicine Lodge | 0 | | 0 | 0 | 0 | 0 |
| Wichita - WSU Tech | 44 | 10% | 40 | 40 | 44 | 24 |
| Winfield | 0 | | 0 | 0 | 0 | 0 |
| Total Outreach by Location | 124 | 11% | 112 | 100 | 80 | 68 |
| Total Outreach by Location *Concurrent Ground = Concurrent Enrollmen | | | | | 80 | |

= Concurrent Enrollment Partnership (subtype of NP - classes taught at the hs, during the hs day, by a hs instructor) AND Concurrent (subtype of N [ex: automotive at Kingman] - classes taught at the hs, during the hs day, by a college instructor)

PRATT Community College

Weekly Enrollment Report

SUMMER

| | College Start / H | ligh School B | inrollment by Hig | h School | | |
|--|------------------------------|------------------------------|-------------------------------------|----------|------------------------------|-------|
| This breaks out credit hour productions by High School enrollees in any course (to include Concurrent, EDUKAN, Pratt Campus, Online, etc.) by the High School in which the student is enrolled | Summer 2022 YTD 6/13/2022 | % Change from SU21 YTD | Summer 2021 YTD 6/12/2021 | FINAL | Summer 2020 YTD 6/15/2020 | FINAL |
| High School | | | | | | |
| Attica High School | 0 | | 0 | 0 | 0 | 0 |
| Chaparral High School | 0 | | 0 | 0 | 0 | 0 |
| Cunningham High School | 0 | | 0 | 0 | 5 | 5 |
| Home School | 5 | | 0 | 0 | 3 | 3 |
| Kingman High School | 33 | 57% | 21 | 21 | 61 | 61 |
| Kiowa County High School | 3 | | 0 | 0 | 0 | 0 |
| Macksville High School | 5 | -58% | 12 | 12 | 21 | 21 |
| Medicine Lodge High School | 10 | 100% | 5 | 5 | 11 | 14 |
| Norwich High School | 5 | 0% | 5 | 5 | 5 | 5 |
| Pratt High School | 47 | 2% | 46 | 43 | 20 | 17 |
| Skyline High School | 28 | -24% | 37 | 32 | 26 | 26 |
| Stafford High School | 0 | | 0 | 0 | 10 | 10 |
| The Learning Center at Pratt | 0 | -100% | 10 | 10 | 10 | 10 |
| All other High Schools | 10 | -38% | 16 | 13 | 36 | 43 |
| Total High School | 146 | -4% | 152 | 141 | 208 | 215 |

9 Core County Region

| | Summer 2022 | % Change from | Summer 2021 | | Summer 2020 | |
|----------------------------|---------------|------------------|---------------|-------|---------------|-------|
| | YTD 6/13/2022 | SU21 YTD | YTD 6/12/2021 | FINAL | YTD 6/15/2020 | FINAL |
| County | | | | | | |
| Barber County (BA) | 65 | 76% | 37 | 22 | 39 | 44 |
| Comanche County (CM) | 8 | -79% | 39 | 39 | 14 | 14 |
| Harper County (HP) | 31 | 3% | 30 | 30 | 50 | 33 |
| Kingman County (KM) | 76 | 6% | 72 | 63 | 131 | 134 |
| Kiowa County (KW) | 15 | -66% | 44 | 44 | 81 | 85 |
| Pratt County (PR) | 219 | -34% | 330 | 308 | 263 | 261 |
| Reno County (RN) | 44 | -19% | 54 | 48 | 47 | 47 |
| Sedgwick County (SG) | 153 | -20% | 192 | 183 | 171 | 156 |
| Stafford County (SF) | 18 | -18% | 22 | 19 | 65 | 61 |
| Total 9 Core County Region | 629 | -23% | 820 | 756 | 861 | 835 |



Fall 2022 Enrollment Tracking

| Resid | Residence Hall Contract Status for Fall 2022 | | | | | | | |
|-----------------|---|------------------------|----------------|--|--|--|--|--|
| | Fall 2022 ¹ | Fall 2021 ¹ | Fall 2020 | | | | | |
| | as of 6/13/2022 | as of 6/7/2021 | as of 6/8/2020 | | | | | |
| Total Available | 340 | 326 | 330 | | | | | |
| Contracts | 282 | 211 | 201 | | | | | |
| % | 83% | 65% | 61% | | | | | |

¹Max possible occupancy is 356. Currently, 16 spots are being used by staff who are not paying for a residence hall dorm plan or are set aside as COVID-19 quarantine rooms. Spots available for a residence hall dorm plan=340.

²There are no comparison figures for Fall 2020.

*Students assigned an 8-week dorm plan are counted as .5 (1/2) here



Weekly Enrollment Report FALL

Academic Year Comparisons

| Credit Hours by Term | AY 2022-23 | % Change from | % Change from | AY 2021-22 | | AY 2020-21 | |
|--------------------------------|---------------|------------------|------------------|----------------|-----------------|----------------|-----------------|
| | YTD 6/13/2022 | 2021-22 YTD | 2020-21 YTD | YTD 6/12/2021 | FINAL | YTD 6/15/2020 | FINAL |
| Summer | 2,086 | -6% | -9% | 2,208 | 2,107 | 2,291 | 2,207 |
| Fall | 7,532 | 12% | 12% | 6,708 | 12,122 | 6,739 | 12,412 |
| Spring | 0 | | | 0 | 10,475 | 0 | 10,901 |
| Total AY Credit Hours | 9,618 | 7.9% | 6.5% | 8,916 | 24,704 | 9,030 | 25,520 |
| Credit Hours by Tuition Plan | AY 2022-23 | % Change from | % Change from | AY 2021-22 | | AY 2020-21 | |
| | YTD 6/13/2022 | 2021-22 YTD | 2020-21 YTD | YTD 6/12/2021 | FINAL | YTD 6/15/2020 | FINAL |
| | 110 010 2022 | BORT BR TTD | | | | | |
| Kansas Rate | 6,946 | 7% | 9% | 6,485 | 16,731 | 6,371 | 17,881 |
| Kansas Rate Non-Kansas Rate | | | 9% -10% | 6,485 2,188 | 16,731 6,558 | 6,371 2,448 | 17,881 6,887 |
| | 6,946 | 7% | | | · · | | |

| Fall Semester Comparisons | | | | | | | |
|---|-------------------------|------------------------------|------------------------------|----------------------------|-------------------------|-----------------------|-------------------------|
| | Fail 2022 | % Change from FA21 YTD | % Change from FA20 YTD | Fail 2021 YTD 6/12/2021 | FINAL | Fail 2020 | FINAL |
| Overall Total Credit Hours F.T.E. Headcount | 7,532 502 561 | 12% 12% 3% | 12% 12% 15% | 6,708 447 544 | 12,122 808 1,151 | 6,739 449 488 | 12,412 827 1,154 |
| Pratt Campus/Outreach Pratt Campus eLearning (all on-line, not video) Outreach (not on-line) | 5,291 1,143 1,098 | 13% 17% 5% | 6% 97% -7% | 4,679 981 1,048 | 7,401 3,089 1,632 | 4,982 580 1,177 | 7,350 3,143 1,919 |
| By Division Arts & Sciences Technical Education | 4,414 3,118 | 10% 16% | 12% 11% | 4,010 2,698 | 8,115 4,007 | 3,926 2,813 | 8,096 4,316 |



Weekly Enrollment Report

FALL

eLearning: Pratt On-Line & EDUKAN

| | Fall 2022 | % Change from | % Change from | Fall 2021 | | Fall 2020 | |
|---------------------|---------------|------------------|------------------|---------------|-------|---------------|-------|
| | YTD 6/13/2022 | FA21 YTD | FA20 YTD | YTD 6/12/2021 | FINAL | YTD 6/15/2020 | FINAL |
| EDUKAN | 336 | 10% | -9% | 305 | 1,788 | 370 | 1,673 |
| Pratt On-Line | 807 | 19% | 284% | 676 | 1,301 | 210 | 1,470 |
| Total PCC eLearning | 1,143 | 17% | 97% | 981 | 3,089 | 580 | 3,143 |

| Outreach | | | | | | | |
|---|---------------|------------------------------|------------------------------|--------------|-------|---------------|-------|
| Ground courses that are not on the Pratt Campus | Fall 2022 | % Change from FA21 YTD | % Change from FA20 YTD | Fall 2021 | FINAL | Fall 2020 | FINAL |
| Outreach by Location | 110 0 13 2022 | | 11201112 | 110 012/2021 | FUNAL | 110 0 13 2020 | TEVE |
| Concurrent Ground* | 95 | -44% | -61% | 169 | 614 | 244 | 700 |
| Attica | 0 | -100% | | 6 | 94 | 0 | 116 |
| Coffeyville | 547 | 16% | 15% | 472 | 406 | 474 | 333 |
| Dodge City | 170 | 43% | -9% | 119 | 142 | 187 | 256 |
| Kingman | 4 | -83% | | 23 | 127 | 0 | 42 |
| Medicine Lodge | 0 | | | 0 | 0 | 0 | 8 |
| Wichita - WSU Tech | 282 | 9% | 4% | 259 | 249 | 272 | 306 |
| Winfield | 0 | | | 0 | 0 | 0 | 153 |
| Total Outreach by Location | 1,098 | 5% | -7% | 1,048 | 1,632 | 1,177 | 1,914 |

 LIOLITEACID DY LOCATION
 1,098
 3%6
 -7%6
 -7%6

 *Concurrent Ground = Concurrent Enrollment Partnership (subtype of NP - classes taught at the hs, during the hs day, by a hs instructor)
 AND Concurrent (subtype of N [ac: automotive at Kingman] - classes taught at the hs, during the hs day, by a college instructor)

PRATT Community College

E.

Weekly Enrollment Report FALL

| College Start / High School Enrollment by High School | | | | | | | |
|---|-----------------------------------|------------------------------|------------------------------|-----------------------------------|-------|-----------------------------------|-------|
| This breaks out credit hour productions by High School enrollees in any course (to include CEP, EDUKAN, Pratt Campus, Online, etc.) by the High School in which the student is enrolled | Fall 2022 YTD 6/13/2022 | % Change from FA21 YTD | % Change from FA20 YTD | Fall 2021 YTD 6/12/2021 | FINAL | Fall 2020 YTD 6/15/2020 | FINAL |
| High School | | | | | | | |
| Attica High School | 0 | | | 0 | 8 | 0 | 12 |
| Chaparral High School | 0 | | | 0 | 105 | 0 | 99 |
| Cunningham High School | 26 | | | 0 | 94 | 0 | 91 |
| Home School | 21 | -46% | 17% | 39 | 49 | 18 | 24 |
| Kingman High School | 73 | -51% | -26% | 150 | 275 | 99 | 172 |
| Kiowa County High School | 39 | 39% | | 28 | 38 | 0 | 64 |
| Macksville High School | 13 | -68% | -41% | 41 | 84 | 22 | 49 |
| Medicine Lodge High School | 45 | 275% | | 12 | 179 | 0 | 216 |
| Norwich High School | 67 | -21% | -3% | 85 | 84 | 69 | 84 |
| Pratt High School | 366 | -8% | 42% | 397 | 502 | 258 | 395 |
| Skyline High School | 153 | 34% | 629% | 114 | 191 | 21 | 204 |
| Stafford High School | 0 | | | 0 | 19 | 0 | 42 |
| The Learning Center at Pratt | 0 | | | 0 | 0 | 0 | 15 |
| All other High Schools | 34 | -59% | 100% | 83 | 120 | 17 | 157 |
| Total High School | 837 | -12% | 66% | 949 | 1,748 | 504 | 1,624 |

| 9 Core County Region | | | | | | | |
|----------------------------|---------------|------------------|------------------|---------------|-------|---------------|-------|
| | Fail 2022 | % Change from | % Change from | Fall 2021 | | Fall 2020 | |
| | YTD 6/13/2022 | FA21 YTD | FA20 YTD | YTD 6/12/2021 | FINAL | YTD 6/15/2020 | FINAL |
| County | | | | | | | |
| Barber County (BA) | 147 | 46% | 163% | 101 | 313 | 56 | 345 |
| Comanche County (CM) | 72 | 36% | 112% | 53 | 97 | 34 | 88 |
| Harper County (HP) | 3 | -97% | -98% | 88 | 246 | 125 | 256 |
| Kingman County (KM) | 364 | -24% | 31% | 479 | 806 | 278 | 515 |
| Kiowa County (KW) | 106 | 61% | 179% | 66 | 124 | 38 | 231 |
| Pratt County (PR) | 1,265 | 1% | 13% | 1,249 | 1,819 | 1,124 | 2,174 |
| Reno County (RN) | 185 | 24% | 0% | 149 | 226 | 185 | 260 |
| Sedgwick County (SG) | 1,101 | 34% | 69% | 819 | 1,391 | 650 | 1,360 |
| Stafford County (SF) | 51 | 38% | -49% | 37 | 129 | 100 | 218 |
| Total 9 Core County Region | 3,294 | 8% | 27% | 3,041 | 5,151 | 2,590 | 5,447 |

IX. Action Item(s)

> Ratify Waiver of Board Policy No. 3-07 – Kent Adams

The administration requests the ratification of the waiver of Board Policy No. 3-07 for the sole-source license for curtains in Lesh Arena in the amount of \$3,520.00 from Trimark Signworks. This is a sole-source purchase to match existing curtains in Lesh Arena.

> Ratify Purchase of Scholarship Hall Chiller approved by Board Chair

Bids were requested for Scholarship Hall Chiller. The bids were received as follows:

| Results were: | |
|-------------------------|-------------|
| inteGreen Services, Inc | \$53,959.00 |
| Dean E. Norris, Inc. | \$83,010.48 |
| Eck Services | No Bid |
| Five Star Mechanical | No Bid |
| | |

The Board Chair approved this purchase in order to get the unit Ordered as soon as possible due to expected supply-chain issues. The bid from inteGreen Services, Inc. was accepted.

Approval to Notify Pratt County Clerk of Board of Trustees Intention to Exceed the Revenue Neutral Rate. Policy Review(s)

| PRATT A Community College | Number Policy Type | 1-08 Governance |
|------------------------------|-----------------------|--------------------|
| community conege | Adoption | 02-24-2011 |
| | Deletion | |
| | Revision | |
| BOARD POLICY | Review Date | 06-15-2020 |
| | | |

POSITION DESCRIPTION FOR BOARD OF TRUSTEES

To ensure effective community college governance, the Pratt Community College Board of Trustees believes trustees shall:

- a. Provide continuing direction for planning, operation and evaluation of all educational programs, services and related college activities consistent with the Vision, Mission, Philosophy, Values and Mid-Range Plan goals. Actively participate and monitor goal setting and direction of the college through participation in strategic planning.
- b. Select, monitor, support, evaluate and compensate the CEO/President.
- c. Attend at least 75 percent of Board meetings; participate actively and thoughtfully at Board meetings; listen and solicit others' opinions; keep the organization's strategic direction in mind when making decisions and encourage the Board to focus on strategic priorities.
- d. Oversee effective governance, including trustee recruitment and orientation; participate in and promote Board education and self-evaluation; and attends at least one outside educational program each year.
- e. Promote and maintain positive external relationships with the community, local business, government, funding sources and other related organizations.
- f. Ensure the college is adequately organized and staffed to support the goals and objectives' and promote positive relationships with the college administration, faculty and staff.
- g. Assure the college meets regulatory, accreditation, and legal requirements; approve Board policies and proposed revisions, and endorse administrative policies.
- h. Ensure that the college has in place mechanisms for monitoring and evaluating quality, identifying and resolving problems, and identifying opportunities to improve and promote student success.
- i. Promote financial viability via budget and financial oversight; annually approve operating, scholarship and capital budgets; and review and approve monthly financial statements.
- j. Respect Board confidentiality.
- k. Understand the Board's conflict of interest policy and does not violate it.
- I. Express dissenting opinions or votes but publicly support the Board's final decisions.

<u>New Policy:</u> 02-24-2011

Revision Dates:

| PRATT A Community College | Number Policy Type Adoption Deletion | 3-04 Executive Limitations 03-17-1997 |
|------------------------------|---|---|
| BOARD POLICY | Revision Review Date | 07-28-2009 06-15-2020 |

COMPENSATION AND BENEFITS

The President may not jeopardize fiscal integrity or public image with respect to employment, compensation and benefits to employees, consultants, and contract workers.

Accordingly, the President may not:

- 1. Change his or her own compensation and benefits.
- 2. Provide for or change the compensation and benefits of other employees except in accordance with collective bargaining agreements entered into by the Board or when an employee successfully completes a program of study ending in a certified specialty and/or a higher degree directly related to job performance and responsibilities, or when a significant and permanent increase in position responsibilities are above what is called for by the original contract **and/or** position description.
- 3. Promise or imply permanent or guaranteed employment.
- 4. Employ administrators under contract for longer than one year's duration without Board approval.
- 5. Grant fringe benefits not approved by the Board.

Revision Dates: 07-28-2009, 03-17-1997

| PRATT 🍙 | Number | 3-05 |
|-------------------|--------------------|-----------------------|
| | Policy Type | Executive Limitations |
| Community College | Adoption | 02-17-1997 |
| | Deletion | |
| | Revision | 02-18-2013 |
| BOARD POLICY | Review Date | 06-15-2020 |
| | | |

FINANCIAL CONDITION

The President may not cause or allow financial conditions which jeopardize the college's fiscal situation or materially deviate from the Board approved budget.

Accordingly, the President may not:

- 1. Expend more funds than have been received in the fiscal year without prior Board approval.
- 2. Indebt the organization in an amount greater than can be repaid by otherwise unencumbered revenues within the current fiscal year or can be repaid from accounts previously established by the Board for that purpose.
- 3. Expend funds from restricted or designated accounts except for the purposes for which the account was established.
- 4. Fail to provide a monthly report of the college's current financial condition.
- 5. Make any purchase or commit the organization to any budgeted expenditure of greater than \$35,000 without Board approval.
- 6. Make any purchase: (a) without prudent protection against conflict of interest; (b) \$5,000 without having obtained at least three competitive price quotes; (c) of over \$10,000 with the receipt of three electronically transmitted or sealed bids submitted on prepared specifications. Further, no purchase shall be made except on the basis of cost and quality.
- 7. Accept gifts or grants which obligate the college to make future expenditures with funds other than those created by the gift or grant without Board approval or which are not in the best interest of the college to accept.

Revision Dates: <u>02-18-2013</u>, <u>11-16-2009</u>.

X. Oral Reports

Faculty Report – Dave (Kip) Chambers, PHEA President

great trip with fabulous activities and some great performances. Summer Music Theatre Camp for kids starts Monday, June 13 and runs for two weeks. The show this year is Moana, Jr. so we have lots of beach themed activities. We have 146 campers this year ages 3-11 and lots of middle school, high school, college and adult helpers. This is a huge event for our department! The shows will be Friday, June 24 and Saturday, June 25 at 7pm (Misty Beck, Director of Performing Arts).

Congratulations to Roy Clark who retired from PCC after 23 years of service to the institution. Roy was recognized as this year's PHEA instructor of the year. We wish to express our gratitude for his contributions to PCC and wish him luck in his future endeavors. In addition to Roy's recognition by PHEA, Brad Herndon was awarded the Dennis Lesh Teacher Recognition Award. Congratulations to Brad on this well-deserved accomplishment. (Dave Chambers, PHEA President).

> Staff Senate- Charles Keefer, President

Senate did not meet in May due to several members being off campus. Will meet in June to continue our strategic planning

- Athletic Report Tim Swartzendruber, Athletic Director News
 - Tennis received At-large Invitation to NJCAA National Tournament in Tyler, TX and attended the week of May 16-19. Team placed ninth overall. Seward County captured first in the men's tennis division, Cowley was second, and Barton fourth. Impressive by KJCCC schools.
 - Baseball finished 9-23 conference, 22-34 overall. Lost to KCK in first round of play-offs. First time in play-offs since 2019.
 - Softball finished season 1-31 in conference and 3-35 overall.
 - Seven track athletes competed in NJCAA National Meet in Hutchinson the weekend of May 2-14.
 - Jake Hart-new Head Athletic Trainer, began June 1.

Social Media

- Gobeaversports.com website
- Twitter: @PrattBeavers (1660 followers as of June 9; 1627 last month)
- Facebook: Pratt Community College Athletics
- Instagram: @PrattBeavers 736 followers as of June 9, 740 last month)
- Tik Tok: @PrattBeavers

Other

- Fourth Annual Beaver Backer Golf Tournament set for August 20th at Park Hills. People can sign up on the website.
- Devon Dawson, sophomore wrestler who was NJCAA National runner-up in 285# division, participated in U20 World Team Trials and placed third. That qualifies him to participate in the Greco Roman training at the U.S. Olympic Training Center in Colorado Springs this month.
- Searching for a new softball coach

• Hometown Ticketing will be our official digital ticketing platform beginning this fall.

> Chief Information Officer – Jerry Sanko, CIO

<u>Updating Media in Room 312</u>: (Equipment Delayed) Warehouse has given SolutionZ some prospective shipping dates and the last items are in October.

Multi-Factor Authentication (MFA) project: (90% complete)

- Find a solution (complete)
- Shape environment (network and cloud services) allow for the MFA architecture to be applied. (complete)
- Setup the MFA solution (complete)
- Phased rollout of the solution to the employees (complete)
 - o Software desktop installation
 - Issuing tokens
 - o Training
- Setup MFA using SAML (Security Assertion Markup Language) for Canvas, SelfService, and Etrieve.
 - Canvas SAML is setup in Canvas and Azure Enterprise applications.
 - SelfService SAML is setup in Azure Enterprise applications (manual table change to have user authenticate)
 - Etrieve meeting to move to SAML 7 June. The Azure Enterprise application is setup.

Comprehensive Leave Management and Time Matrix: (no change to the project)

Mobile Device Management (50% complete)

All faculty issued laptops are enrolled and encrypted. Working on staff and loaner laptops. Ten phones have been enrolled.

New Welding Building: (no update)

Computer network wiring is complete waiting on desks to arrive in order to put the student computers in. Four of the ten security cameras need to be installed.

Security Compliancy Program (no update)

A new requirement for Gramm Leach Bliley Act (GLBA) compliancy. Effective this year, institutions are required to adopt a comprehensive and documented information security program focused on safeguarding all institutional data. As part of this, a Chief Information Security Officer (CISO) must be designated to implement and manage your institution's information security program. We have contracted OculusIT (200 hours) to make sure we are on the right track and to have some assistance with the interpretation/understanding of all the Federal compliances, formal documentation assistance, policy and process development, and proper risk assessment for all departments that handle sensitive information is done correctly. Having OculusIT's assistance will allow for an IT employee to get the proper training to fill the role of the CISO and assume the security program responsibilities upon completion of OculusIT contract.

Planning Summer Projects

Labs 32 and 34 (49 computers, 1 laptop, two printers) for machine and potential desk replacement.

Faculty and Instructional Technology are reviewing SMARTboard replacement options. Lockable switch racks for EPT and Automotive.

Removing old security camera equipment from the dorms.

Update dorm common computers (11 computers).

Update 432 (17 computers from the 32/34 replacement).

Teacher machines in rooms 2, 3, 35, 36 replacement.

Chemistry Room upgrade (waiting on equipment quotes)

Data Services Department Update:

Compiled most recent data for annual KBOR Performance Agreement.

Completed annual NC-SARA data submission.

Completed various internal audits on academic year 2021-2022 data in preparation for compiling data for KBOR KSPSD submission.

Continuing with Goal Tracking reports, Track Recruiting reports, Enrollment Reports, and other daily/weekly/monthly reports.

Finishing up the EPT admissions process for Etrieve.

Preparing student-athlete GPA data for NJCAA team/individual academic nominations. Working with Softdocs to assist with authentication changes, as well as to plan one-onone training.

Foundation Report – Barry Fisher, Director Auction

The final fundraising total for the 34th Annual Scholarship Auction is \$101,501. This is an all- time record for the event.



Campaign

By June end, we will be applying to T-Mobile Home Hometown Grants for a \$50,000 award to support improvements at the Track and Soccer complex. If awarded, these funds will be used to pay for a 6' wide concrete walkway around the track and for two additional slabs to accommodate more bleachers. One slab will be near the finish line and the other will be near the jumping areas. The plan is to move the remaining bleachers from the rodeo arena and the old soccer field to these new slabs. This project will add an additional 400 seats at the facility. New concrete is shown in red below:



> KACCT (Kansas Association of Community College Trustees) - Michele Hamm

KACCT June Quarterly Meeting Recap

- 1. Heard a presentation from Ad Astra higher education consulting about a scheduling optimization product that allows colleges to see which sections of courses may be underutilized and therefore could be eliminated, or courses which are overfull and new sections are needed for the college to operate most efficiently.
- 2. Received a final 2022 Legislative Session update relating to the updates to the Kansas Promise Act, the tax credits which were approved for community colleges, a pilot program which was approved for career and technical education, and all the various budget appropriations approved for community colleges. Also discussed the restrictions on the use of the onetime "special project" funds because they are being funded by federal funds.
- 3. Senator Caryn Tyson joined the group via phone to discuss tax policy passed this session, KPERS funding, and what the legislature's 2023 tax plan might look like given continued historically high revenue collections. She also mentioned she is running for state treasurer in November and wants to focus on the benefits that 529 educational savings account could provide for families to save for their students to attend college.
- 4. Kansas Educational Risk Management Services, LLC presented about a property/casualty insurance pool options which many Kansas school districts and colleges are using to save significant resources.
- 5. Senator Rick Billinger joined the group for dinner and was surprised to be presented with an award from the group for being a champion for the two-year educational sector and to recognize his leadership as Ways and Means chair. Seth Carter, Colby President also shared the dinner keynote address to talk about how Colby navigated through HLC

probation and severe financial issues to be on incredibly solid footing today and leading the state in many academic categories.

- 6. Jee Hang Lee, the CEO of the American Association of Community College Trustees (ACCT) presented on upcoming changes at the organization including an electronic portal all member trustees will be able to access online, a limited number of free facilitated board retreats that they will be doing in the next few years, promoted their fall conference in New York, and presented some of the challenges facing community colleges and stressed the need to eliminate low performing programs and to ensure you are meeting the educational needs of the business community.
- 7. Heather Morgan presented on the KBOR strategic plan, the National Student Success Initiative and the barriers our colleges are placing on themselves, which is hindering student enrollment and retention, and presented Kansas economic analysis which had been shared at the Kansas Chamber Workforce conference which focused on the critical nature of community colleges in the development of the state's workforce.
- 8. Discussion on the community college budget request for next year occurred as well as brief discussion of other state issues including a legislative post audit which has been proposed due to concern about the number of out of district/out of state athletes at Kansas community colleges and how athletics and athletic scholarships are being funded.
- 9. The KACCT 2023 budget and dues structure was approved unanimously. Next KACCT meeting will be in August in Fort Scott.
- ACCT/NLS (Association of Community College Trustees/National Legislative Summit)

<u>Leadership Congress</u> – October 26-29, 2022 – Dr. Calvert, President and Trustees Ed Barrett, and Eric Killough

- > AACC (American Association of Community Colleges) Dr. Calvert
- > Other –

XI. Wrap Up

- **Comments from the Public** No representation
- **Comments from the President** Dr. Calvert
 - 1. Participated in weekly Presidents meetings.
 - 2. Participated in KBOR meeting in person.
 - 3. Participated in Technical Education Authority Virtual meeting.
 - 4. Held bi-monthly President's Advisory Council on campus.
 - 5. Participated in Faculty negotiations with Administrative Team.
 - 6. Met with Nursing Advisory Council virtually.
 - 7. Met with several area high school administrators.
 - 8. Met with Attica, Medicine Lodge and Chaparral Superintendents with Monette and Kent to discuss details of Attica Welding Program partnership.
 - 9. Attended Council of Presidents meeting with Fort Hays State leadership team in Hays

- 10. Attended KACCT meetings in Colby.
- 11. Met with members of the Track/Field Complex Management Committee.
- 12. Attended Miss Kansas Pageant.
- 13. Met with several new employees in their orientation process.
- 14. Enjoyed family vacation! Thank you!

Comments from the Board Trustee Chair - *Mike Koler*

XII. Executive Session for Non-Elected Personnel Matters (if needed)

XIII. Meeting Adjourned